

WORLD LEADING MARINE LIGHTING


PRODUCT CATALOGUE



take us on your next adventure

At Hella marine, we strive to be the beacon of innovation and reliability in the marine lighting industry, setting new standards for performance, safety, and environmental responsibility.

Guided by our unwavering commitment to excellence, we aim to be the first choice of boat builders, marine enthusiasts, and commercial operators worldwide. Through cutting-edge technology, we illuminate the seas with energy-efficient, durable, and aesthetically pleasing lighting solutions that enhance safety and optimize your marine experience.















Contents

Hella marine		Apelo Underwater Lights		
Lighting Excellence Assured	6	Advanced Illumination	8	
Design, Manufacture, Test	7	A1 Polymer 1800 Lumen	10	
		A2 Aluminium 3000 Lumen	1	
		A3 Bronze 6000 Lumen	13	
Sea Hawk Light Bars		Work Lamps		
Choosing the Right Light	14	Define How You Work	18	
Sea Hawk-470 Edgelight	16	Deck Lamps	20	
Sea Hawk-470	17	Round	23	
Sea Hawk-350	17	High Output	24	
		Search Lamps	20	
Navigation Lights		Interior Lights		
Setting the Standard	28	Lighting Your Lifestyle	38	
NaviLED Compact	30	Down Lights	4(
NaviLED Pro	32	Strip Lamps	43	
NaviLED 360	34	Utility / Engine Room	44	
IMO COLREG72	36	Chart / Reading Lamps	40	
		Wall Mount Lamps	47	
Courtesy Lights		Accessories		
Create Your Style	48	Submersible Trailer Lamps	55	
Step Lighting	49	Fans	55	
Oblong	49	Battery Master Switches	56	
Round and Square	50	Voltage Sensitive Relay	57	
Strip Lighting	51	2 Group Dimmer	58	
Livewell Lamps	52	Switches	59	
		Plugs & Sockets	60	
Livewell Lamps	52			

Warranty

Standing Behind our Product 62

HELLA MARINE

LIGHTING EXCELLENCE ASSURED

Hella marine is a leading brand of high performance lighting products that excel in harsh environments. The product range is manufactured in various global locations, with the majority coming from our world class facility in New Zealand.

With a rich heritage spanning over a century, and more than 3 decades of experience with LEDs, Hella marine has always been consistently committed to the design and manufacturing of high-quality lighting products. The company has witnessed a significant expansion over the past five decades, owed to the adoption of modern production methods and substantial investments in pioneering lighting technology.

In light of New Zealand's prolific maritime history and world-class yacht manufacturing prowess, HELLA New Zealand was designated as the global headquarters for Hella marine in 2004. The NaviLED lamp series elevated our status as pioneers in marine navigation lighting.

One of our earliest accomplishments includes being the first company globally to secure the European 'BSH*' compliance for a navigation light using LEDs, in the form of the NaviLED PRO series. This approach to ongoing design and development has positioned us as a trusted partner globally.

* Bundesamt für Seeschifffahrt und Hydrographie







Our dedicated in-house team of product development specialists comprises of skilled engineers who are authorities in electronic and optical design.

Committed to utilising cuttingedge materials to create innovative products that are not only reliable but also energy-efficient. By integrating the latest LED technology, our products embody excellence in performance and sustainability.



Spanning 7,500 square metres, our manufacturing premises are a testament to modern engineering with highly automated production capabilities.

Our electronics plant is equipped with the most recent automated, precision Surface Mount Technology (SMT) assembly systems. In 2013, the facility achieved self-sufficiency in Printed Circuit Board Assemblies (PCBAs) production. To illustrate its productivity, the plant places 53,000 LEDs onto PCBAs daily, which amounts to 12.8 million LEDs per annum (as of 2022).



On-site testing facilities subject our products to cycles of extreme temperatures, intense UV light, chemical exposure, as well as humid and salt-laden, corrosive conditions. Impact and vibration testing ensures that they perform under stresses that greatly exceed those of most real-world situations.

Our purpose built light tunnel, measures every beam of light emitted, to make sure we meet any necessary standards, and can guarantee quoted light output in all conditions. EMC testing enables us to guarantee our products won't interfere with any sensitive radio or navigation equipment.







LONG TERM SUSTAINABILITY

HELLA as a global company is committed to sustainability and environmental protection. HELLA wants to further accelerate its own efforts against climate change and send a clear signal for climate protection. For example, by 2025, all production sites worldwide are to manufacture in a CO2-neutral manner. Carbon neutrality is to be achieved through direct energy savings, and the purchase of green electricity. In addition, HELLA aims to ensure a consistently climate-neutral supply chain, by 2050 at the latest, and to supply customers worldwide with CO2-neutral products.

We at Hella marine are committed to playing an active role in protecting the environment, preventing pollution, minimising waste and avoiding adverse environmental impacts of our activities and products. We will achieve this by means of creating innovative, long lasting, energy efficient products, and applying operational excellence throughout the organisation to ensure long term sustainability. Our Auckland, New Zealand factory today uses 100 per cent renewable energy and 95 per cent of waste material generated during the moulding process gets recycled. Hella marine has a large percentage of electric BEV and hybrid HEV vehicles in its fleet, and this number increases year on year.



SPECTACULAR COLOUR ILLUMINATING YOUR LIFESTYLE



As the sun sets, Apelo Underwater Lights come alive. Rich vibrant colour emblazes your transom, setting the scene for the night ahead. Whether entertaining, or attracting the next trophy catch, Apelo has it all.

Choose either vibrant blue or intense white transom lighting, or take control and set the stage with stunning full spectrum RGB colour at your fingertips.

Distinctive glowing signatures of Apelo's innovative Edge Light elegantly illuminates the border of the lamp front. The Edge Light functions in or out of the water and highlights the stern of the boat even when it's on the trailer.

Apelo Underwater Lights are made in New Zealand and backed by Hella marine's industry leading 5 year warranty.

Top image: Apelo A2 shown, see page 11.

Advanced materials

Apelo A1 uses a thermal polymer housing, a material completely resistant to corrosion and suitable for any hull material. Hella marine has employed thermal polymers for decades and built-up substantial experience. Thermal polymer draws heat away from the internal electronics to support the brightest polymer underwater lamps on the market.

Electronic protection

Inside every Apelo lamp are intelligent drive circuits that sense their environment to regulate the power and control the heat inside. Apelo is as happy running out of the water as in it. We call this dry running protected.

Sealing confidence

Robotic gluing delivers an incredible sealing accuracy of the glue mix and pinpoint placement batch after batch with near infinite repeatability. For confidence, Apelo is certified to IP68 and IP69.







- FIBREGLASS
- TIMBER
- STEEL
- COMPOSITE
- ALUMINIUM



















Apelo A1 Underwater Light Polymer 1800 Lumen

The Apelo A1 is the most powerful light in its class, delivering vibrant blue or intense white, or full spectrum RGB* colour experiences. All Apelo models use intelligent optical design to get impressive illumination levels that outshines the competition.

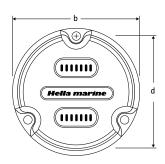
The A1 RGB* light gives you complete control to choose any colour you wish, with Apelo's optical intelligence creating an even distribution of colour across the transom.

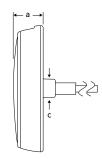
A completely sealed, corrosion resistant, thermal polymer housing ensures ongoing protection against the harshest environments. The A1 is suitable for mounting to any hull material. All Apelo models are equipped with an advanced thermal management system to allow operation in or out of the water, and are backed by a 5 year warranty.

Light Colour	White Lens	Charcoal Lens
White / Blue	2LT 016 145-011	2LT 016 145-001
RGB	2LT 016 146-011	2LT 016 146-001

Lumen	1800 (White)	
Lens Material	Grilamid® plastic, impact and UV resistant	
Base Material	Corrosion proof thermal polymer	
Colour Temperature	5000K (White)	
Cable	2.5m / 8.2ft, tinned marine cable	
Operating Voltage	Multivolt™ 9-32V DC, 12/24V DC Nominal	
Power Consumption	Blue / White 20W / 1.7A @ 12V, 0.9A @ 24V	
	RGB 15W / 1.25A @ 12V, 0.7A @ 24V	
Protection	IP68 / IP69	
Weight (incl. cable)	White / Blue 250g RGB 300g	
Approvals	EN55015 / CISPR 15 IEC60533 IEC61547 ICES-5	

 ${}^{\star}\text{Connect Apelo RGB lights to an RGB lighting controller for unlimited colour selection (Not supplied)}.$





- a = 23.5mm (0.92")
- b = 95mm (3.74")
- c = 15.5mm (0.61") (Cable Hole)
- d = 83.5mm (3.29") (PCD)











ALUMINIUM

Apelo A2 Underwater Light Aluminium 3000 Lumen

Boasting an incredibly bright 3000 lumen light output, the Apelo A2 offers not only more light, but more features. The Apelo A2 is available in either a vibrant blue or intense white combination, or full spectrum RGB*. The additional stylish Edge Light illuminates your transom with distinctive glowing signatures bordering the lamp front. 'Fish mode' strobe function on the A2 Blue / White version is a sure fire way to attract attention, including from your next big catch.

Apelo A2's corrosion resistant, hard anodised, aluminium housing ensures even greater ongoing protection against the harshest environments. All Apelo Underwater Lights are completely sealed for total peace of mind and are backed by a 5 year warranty. The A2's aluminium housing is tailored specifically for aluminium hulls which are not permanently submerged.

Light Colour	Charcoal Lens	
White / Blue	2LT 016 147-001	
RGB	2LT 016 148-001	
Lumen	3000 (White)	
Lens Material	Grilamid® plastic, impact and UV resistant	
Base Material	Hard Anodised Aluminium	
Colour Temperature	5000K (White)	
Cable	2.5m / 8.2ft, tinned marine cable	
Operating Voltage	Multivolt™ 9-32V DC, 12/24V DC Nominal	
Power Consumption	Blue / White 30W / 2.5A @ 12V, 1.3A @ 24V	
	RGB 30W / 2.5A @ 12V, 1.3A @ 24V	
	Edge Light <2W / <0.2A@12V, <0.1A @ 24V	
Protection	IP68 / IP69	
Weight (incl. cable)	White / Blue 310g RGB 360g	
Approvals	EN55015 / CISPR 15 IEC60533 IEC61547 ICES-5	

*Connect Apelo RGB lights to an RGB lighting controller for unlimited colour selection (Not supplied).





....

(1111111)

Dimensions: a = 23.5mm (0.92") b = 95mm (3.74")

c = 15.5mm (0.61") (Cable Hole) d = 83.5mm (3.29") (PCD)

Edge Light Technology

Apelo A2 and A3 models showcase Edge Light, distinctive glowing signatures of elegant illumination bordering the lamp front.



Lightspeed™ Recommended

Hella marine recommends Lightspeed™ by Propspeed®, a foul-release coating to protect Apelo Underwater Lights and maintain their underwater brilliance. Lightspeed™ is tested to provide no decrease in light intensity, no colour shift and no other adverse performance decreases.



Optical Intelligence

Apelo's precision optical distribution system projects light with spectacular effect. An asymmetrical, wide 90° horizontal spread and shallow 24° vertical beam height, means the light is able to efficiently spread further through the water.



Dry Running Protected

Advanced thermal management ensuring ongoing protection and no damage by operation out of the water.



- FIBREGLASS
- TIMBER
- STEEL
- COMPOSITE

















Apelo A2 Underwater Light Bronze

3000 Lumen

The A2 Bronze stands out with its corrosion resistance properties, in addition to the Apelo A2 features of vibrant blue or intense white, or full spectrum RGB* colour experiences, signature Edge Light, and strobe function.

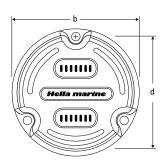
A marine grade bronze housing delivers the ultimate in protection from harsh conditions, while offering superior durability and thermal management properties, and backed by Hella marine's 5 year warranty.

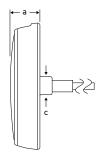
All the features and power of the A2 model in a no-compromise package makes this the preferred choice for permanent submersion. Suitable for fibreglass, timber, steel, and composite hulls (not aluminium).

Light Colour	White Lens
White / Blue	2LT 016 147-101
RGB	2LT 016 148-101

Lumen	3000 (White)		
Lens Material	Grilamid® plastic, impact and UV resistant		
Base Material	Marine grade bror	Marine grade bronze	
Colour Temperature	5000K (White)		
Cable	2.5m / 8.2ft, tinned marine cable		
Operating Voltage	Multivolt™ 9-32V DC, 12/24V DC Nominal		
Power Consumption	Blue / White RGB Edge Light	30W / 2.5A @ 12V, 1.3A @ 24V 30W / 2.5A @ 12V, 1.3A @ 24V <2W / <0.2A @ 12V, <0.1A @ 24V	
Protection	IP68 / IP69		
Weight (incl. cable)	White / Blue 600g	RGB 650g	
Approvals	EN55015 / CISPR	15 IEC60533 IEC61547 ICES-5	

^{*}Connect Apelo RGB lights to an RGB lighting controller for unlimited colour selection (Not supplied).





- a = 23.5mm (0.92")
- b = 95mm (3.74")
- c = 15.5mm (0.61") (Cable Hole) d = 83.5mm (3.29") (PCD)









Apelo A3 Underwater Light Bronze 6000 Lumen

The ultimate in the Apelo Underwater Light range, and supercharged with 6000 lumen light output, and a larger overall size than the Apelo A2 Bronze. The A3 model has an improved formula with double the light output, maximizing the vibrant blue or intense white, or full spectrum RGBW* colour. The blue or white model retains the strobe functionality, while the RGBW version includes dedicated white light emitting LEDs, adding brighter and more intense white light to your RGB underwater lighting. Both versions have Edge Light.

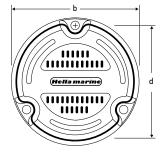
With the addition of Nickel-silver to the extremely corrosion resistant housing, the Apelo A3 is perfect for permanently submerged installations on larger boats and ships. Suitable for fibreglass, timber, steel, and composite hulls. Only mount on aluminium hulled vessels with a suitable isolation spacer.

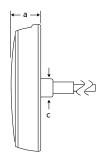
Light Colour	White Lens	
White / Blue	2LT 016 830-001	
RGBW	2LT 016 831-001	
Lumen	6000 (White)	
Lens Material	Grilamid® plastic, impact and UV resistant	
Base Material	Marine grade bronze	
Colour Temperature	5000K (White)	
Cable	2.5m / 8.2ft, tinned marine cable	
Operating Voltage	Multivolt™ 9-32V DC, 12/24V DC Nominal	
Power Consumption	Blue / White 70W / 5.9A @ 12V, 2.9A @ 24V	
	RGBW 70W / 5.9A @ 12V, 2.9A @ 24V	
	Edge Light <5W / 0.37A @12V, 0.2A @ 24V	
Protection	IP68 / IP69	
Weight (incl. cable)	White / Blue 1020 RGBW 1080g	
Approvals	EN55015 / CISPR 15 IEC60533 IEC61547	

*Connect Apelo RGBW lights to an RGBW lighting controller for unlimited colour selection (Not supplied). \dagger Allow up to 200% of power consumption to account for momentary peak.



- FIBREGLASS
- TIMBER
- STEEL
- COMPOSITE





Dimensions:

a = 23.5mm (0.92")

b = 130mm (5.12")

c = 15.5mm (0.61")

d = 117.5mm (4.63") (PCD)





White / Blue











Sea Hawk Light Bars

SLEEK, POWERFUL & ULTRA DURABLE

When outstanding light intensity and proven reliability is needed to safely get you home, the Sea Hawk Light Bars are the preferred choice.

These light bars are meticulously crafted using premium materials and construction techniques, guaranteeing their durability and appearance over an extended period of use.

Offering a range of beam patterns tailored to enhance nighttime operations. Whether your priority is achieving the best distance-to-power ratio or achieving the widest light spread, you'll discover a Sea Hawk Light Bar that perfectly aligns with your specific requirements.

Choosing the Right Light Pattern

A selection of Lux diagrams are on the right hand side of the page. These show the distance the beam will travel down to 1lux, as well as the width of the beam at any given distance. You can generally consider half or a quarter of this distance as the usable range at which you need to see objects at night As a general rule, we can classify this purpose into two main categories: close-range and long-range.





Close Range Lighting

When you need to illuminate the local area, you can rely on the 'Spread' or 'Diffuse Flood' light bars. These light bars resemble traditional work lights in a 'bar' form, making them versatile for mounting options. You can opt for the conventional hard top mount for forward-facing illumination or choose to mount on the rear or sides to replace smaller-style work lamps.

Long Range lighting

The Sea Hawk long range light bar family offers exceptional distance patterns called Spot or Pencil. These are typically unsuitable for immediate area illumination, so it is important to ensure you get the right pattern to suit your use case. These lights are typically used in front facing situations, mounted onto the hard top.

The Work Light section on page 18 also provides valuable insights for selecting the appropriate work lamp.

Sea Hawk 470 Diffuse Flood: Serves as an excellent immediate area floodlight. It is also a highly effective replacement for fluorescent lighting due to its wide and smooth light distribution.

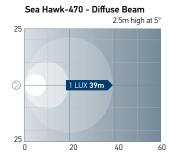
Sea Hawk 470 Pencil Beam with Edge light:

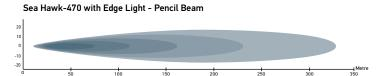
Offers an impressive 1 lux distance of 330 metres, a remarkable feat considering its low power consumption. size. This provides a substantial safety margin for detecting objects directly ahead, especially when navigating at high speeds in low-light conditions.

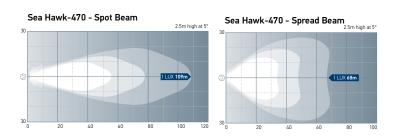
Sea Hawk 470 Spot Beam: This versatile light strikes a balance between wide and narrow illumination with its 30x30 degree beam. While it still provides a good reach, its beam width makes it particularly handy for slower navigation, through channels trying to pinpoint channel markers.

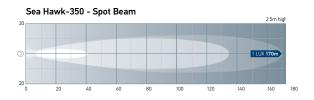
Sea Hawk 470 Spread Beam: Maintains the beam height at 30 degrees, but doubles the width to 60 degrees. The result is less centre punch, but much higher visibility to the sides. Great for operations such as manoeuvring through tight marina berths.

Sea Hawk-350 Spot Beam: A highly popular lamp that offers amazing distance for it's compact size, the beam maintains width at medium distances making it a great all purpose choice.













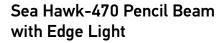
- Make a string line off the highest point of the bow rail.
- Take this line over the roof, and lower it until it just touches the hard top lip.
- Note the height of the string as it moves further back on to the roof.
- This dotted triangle shown is the location for the light bar.
- Since light moves in straight lines, it is now impossible for the light to reflect and reduce visibility.











The Sea Hawk-470 Pencil Beam with Edge Light combines long distance light performance capable of picking out even the most distant objects, and a striking Edge Light using light pipe technology.

Edge Light has been integrated into this powerful long distance light bar to give a distinctive glowing signature whilst also providing gentle ambient lighting. The Edge Light is available in both blue or white to give your vessel a unique appearance.

The unique corrosion proof housing provides exceptional durability and long-term reliability. The heavy duty Grilamid® lens offers an unbeatable combination of properties including toughness against impact, long term UV stability. Grilamid® will not lose its lustre or embrittle over time and will remain clear for the life of the product.

Description	Black Housing	White Housing	
White Edge Light	2LT 958 140-501	2LT 958 140-511	
Blue Edge Light	2LT 958 140-521	2LT 958 140-531	
Voltage	Multivolt™ 12/24V D0	2	
Maximum Power	Pencil Beam: 36W (2.	Pencil Beam: 36W (2.7A @ 12V / 1.4A @ 24V)	
Consumption	Edge Light: 4W (300n	nA @ 12V / 150mA @ 24V)	
Maximum Luminous			
Intensity	113,000 candela		
Light Performance	1 Lux @ 330m	1 Lux @ 330m	
Beam Angle	8° x 4°	8° x 4°	
Protection	Reverse polarity and transient spike protection IP6K7 (Protection against dust and temporary		
	water immersion) IPo	water immersion) IP6K9K (Protection against dust and high-pressure/steam jet cleaning)	
Cable	2.5m of tinned multi-	2.5m of tinned multi-core marine cable	
Body Material	Corrosion proof therr	Corrosion proof thermal polymer	
Lens Material	Grilamid® plastic, im	Grilamid® plastic, impact and UV resistant	
Approvals	CE ECE R10		

White or Black Housing Option Corrosion Resistant Long Range Beam 113,000 Candela Blue or White Edge Light **UV** Resistant



2LT 958 140-501



2LT 958 140-521



2LT 958 140-511



2LT 958 140-531





Double Mounting Bracket

Optional double bracket enables multiple lamps to be stacked to increase the light output or spread of light.

Note: Dimensions as Sea Hawk-470 on the opposite page

Description	Part Number
Double Bracket	8HG 958 128-811



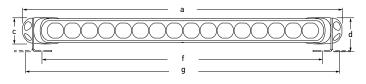
Sea Hawk-470 Light Bars

The sleek and powerful Sea Hawk-470 range features multiple lens options. MultivoltTM circuitry operating between 9 to 33V can be used with 12V or 24V DC supply.

A thermally conductive polymer housing, and the toughness of a UV, chemical and impact resistant Grilamid® lens, the Sea Hawk-470 is the natural choice when durability and long term reliability is needed.

Lens Type	Black Housing	White Housing
Spread	2LT 958 130-601	2LT 958 130-611
Spot	2LT 958 130-631	2LT 958 130-641
Diffused	2LT 958 130-501	2LT 958 130-511
Combi	2LT 958 130-441	2LT 958 130-451

Voltage	Multivolt™ 12 / 24V DC
Power Consumption	35W (High) 4W (Low)
Lumen	3600 (Diffused) 2800 (Spot/Spread)
Cable	2.5m of tinned multi-core marine cable
Body Material	Corrosion proof thermal polymer
Lens Material	Grilamid® plastic, impact and UV resistant
Approvals	CE RCM



e = 42mm (01.65")

f = 460mm (18.11")

(Mounting Hole)

(Mounting Hole)

= 524mm (20.63")



Dimensions:

a = 528mm (20.79") b = 67mm (02.64")

c = 44mm (01.73")

d = 57mm (02.24")













Spot Lens



Diffused Lens



Combi Lens Spot with spread on the sides

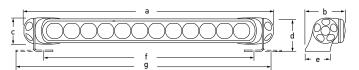


Sea Hawk-350 Light Bars

The Sea Hawk-350 floodlights generate over 2200 lumens of crisp, white light to illuminate the hardest to see places. Advanced electronics ensure constant and reliable light output and lamp protection even under severe voltage fluctuations and low battery voltages.

Lens Type	Black Housing	White Housing
Spread	2LT 958 040-701	2LT 958 040-711
Spot	2LT 958 040-651	2LT 958 040-661
Pencil	2LT 958 040-221	2LT 958 040-231

Voltage	Multivolt™ 12 / 24V DC	
Power Consumption	25W (High) 5W (Low)	
Lumen	2200 (High)	
Cable	2.5m of tinned multi-core marine cable	
Body Material	Corrosion proof thermal polymer	
Lens Material	Grilamid® plastic, impact and UV resistant	
Approvals	CE RCM	



Dimensions a = 408mm (16.06") b = 67mm (02.64")

e = 42mm (01.65") f = 340mm (13.38") c = 44mm (01.73")(Mounting Hole)

d = 57mm (02.24")

g = 404mm (15.91") (Mounting Hole)















Work Lamps

DEFINE HOW YOU WORK

Hella marine's extensive range of work lamps are designed to meet the needs of marine enthusiasts, professionals, and adventurers alike.

We have a wide range of beam patterns that significantly enhance nighttime operations. Whether you're seeking compact, low-power draw solutions or the largest, most robust lamps designed for extreme environments, we have you covered. Fisherman, commercial operators all recognise the 'nonglare' night vision preservation advantages of red lighting.

Choosing the right lamp - Lux Level

The crucial element to selecting the right work lamp is to first determine the tasks required beneath this lighting.Low level ambient lighting for walkways might only require 25 lux, but where high accuracy work in the cockpit could be upwards of 3-500 lux. When considering lux calculations, it's essential to note that these values are cumulative, meaning that two lights with 100 lux each would result in a combined total of 200 lux.

Area to be Lit

Measure the length and width of the area you require to be lit, but taking note of the area within the area where the work might be required. This will guide you as to whether the lux ratings are required right out to the edge of the area, or more in the middle.







Red lighting is perfect for preserving your night vision.

Lux Charts

Lighting lux charts give an idea as to how much lux each light will offer over what distance and width. Once you have all of the information, the lux charts should make a lot more sense. Feel free to reach out to your local agent if you need further assistance.







Lighting Examples

Sea Hawk-XL Dual Colour LED Floodlights are ideal when changing between white light and coloured light is desired. Red is perfect for preserving your night vision, blue is popular to show off white gel coat,, while warm white creates added comfort when you want to relax or match the rest of your interior lighting.

Sea Hawk-XLR LED Floodlights offer big lighting performance in a small size. The Spread pattern is perfect for lighting up cockpits of any size, while the Spot beam can be mounted much higher on a mast or spreader to light up a deck from directly above. Both lamps have a dual intensity mode for when only ambient lighting is required, or very low power draw is necessary.

FMS Deck Lamps are a great solution where only vertical mounting surfaces exist, and space is tight. Alternatively, these can mount upside down and out of the way in a corner, meaning head clearance is not impaired. These innovative lamps direct the light out and down at 45 degrees with no requirement for a bracket. Their spread beam pattern gives great coverage over a wide area.

Mounting

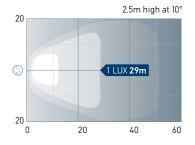
The next consideration when selecting a work lamp is to assess the mounting environment. Various lamps provide different bracket options, that can be configured for upright or pendant mounting, offering maximum flexibility. Additionally, for more compact Sea Hawk lamps, there is the option of a recessed mount version if it aligns better with your specific application.

The specific mounting location will also dictate the height above the area to be lit, and this will affect the lux levels at the ground. If the mounting platform is high by necessity, then a narrow beam or spot lamp might be the most suitable, as this would 'throw' the light to where it needs to be.

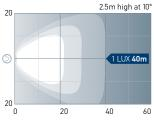
Dual Light Sources

One aspect that is frequently overlooked is the presence of objects that can obstruct the light, and more commonly, these objects are people. In such situations, having two lower-powered light sources positioned at opposite ends of the illuminated area proves far more practical than relying on a single source. This arrangement allows the light beams to intersect, significantly minimizing the potential for shadows to form.

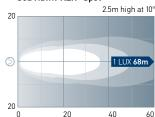
Sea Hawk-XL Dual Colour- Spread



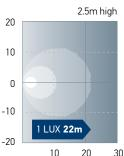
Sea Hawk-XLR- Spread



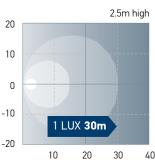
Sea Hawk-XLR- Spot



FMS1200



FMS2500











Sea Hawk-XL Dual Colour LED Floodlights Spread Beam

Professional sports fisherman, commercial operators, and ocean racers all recognise the 'non-glare' night vision preservation advantages of red lighting. Two rows of bright white light is ideal when working, docking or landing the big one while the third row of secondary colour adds versatility. Red is perfect for preserving your night vision, blue is popular when a point of difference is needed, while warm white creates added comfort when you want to relax or match the rest of your interior lighting.

A heavy duty Grilamid® lens provides exceptional impact resistance. The unique ceramic thermal polymer housing distributes heat away from internal components and avoids potential corrosion issues associated with metal housings.

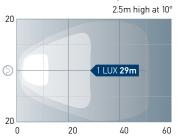
LED Colours	Housing Colour	Part Number
White / Red	Black Housing	2LT 980 950-041
White / Red	White Housing	2LT 980 950-051

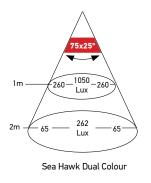
LED Colours	Housing Colour	Part Number
White / Blue	Black Housing	2LT 980 950-061
White / Blue	White Housing	2LT 980 950-071

LED Colours	Housing Colour	Part Number
White / Warm White	Black Housing	2LT 980 950-081
White / Warm White	White Housing	2LT 980 950-091

Housing Material	Corrosion proof thermal polymer	
Lens Material	Grilamid® plastic, impact and UV resistant	
Bracket Material	316 Stainless Steel	
Lumen	750 lumen	
Colour Temperature	5000K (White), 2700K (Warm White)	
Operating Voltage	Multivolt™ 12 / 24V DC	
Power Consumption	12W - White LEDs, 4W - Warm White LEDs, 4W - Blue LEDs, 2W - Red LEDs	
Cable	2.5m tinned marine cable	
Protection	IP67 (Completely sealed)	
Approvals	CE	

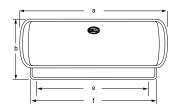
Beam Pattern Dual Colour - Spread













Dimensions

a = 170mm (6.69") e = 120mm (4.72") b = 68mm (2.68")f = 154mm (6.06") g = 30mm (1.18") c = 62mm (2.44")d = 55mm (2.17")

Note: Dimensions for Sea Hawk-XL Dual Colour and Sea Hawk-XLR.



Sea Hawk-R LED Floodlights

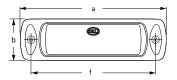
Recessed / Bracket Mount







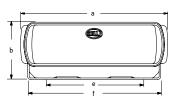




Dimensions

- a = 176mm (6.93")
- b = 50mm (1.97")
- c = 35mm (1.38")
- d = 12mm (0.47")
- e = 42mm (1.65")
- f = 150mm (5.91")



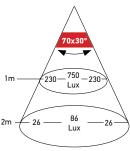


Dimensions

- a = 136mm (5.35")
- b = 53mm (2.08")
- c = 52mm (2.04")
- d = 32.5mm (1.28")
- e = 90mm (3.54")







Sea Hawk-R Recess & Bracket Mount Spread

Sea Hawk-R housings are 'Non-metal', precision injection moulded from thermally conductive ceramic polymer that is highly resistant to degradation, even under harsh UV. Effectively transferring heat away from internal electronics to external surfaces for reliable long-term operation.

The Sea Hawk-R offers 550 lumens for only 7W of consumption. The engineered optical system illuminates with a wide, close-range spread over cockpits, foredecks or working areas on commercial and recreational vessels. Mounting options include a Stainless Steel bracket for mounting upright or as a pendant, or mount it recessed where desired.

Recess Mount

Lens Type	Black Housing	White Housing
Spread	2LT 980 577-001	2LT 980 577-011
Spot	2LT 980 577-201	2LT 980 577-211

Bracket Mount

Light Colour	Black Housing	White Housing
White	2LT 980 573-011	2LT 980 573-021
Warm White	2LT 980 573-051	2LT 980 573-061

Housing Material	Corrosion proof thermal polymer
Lens Material	Grilamid® plastic, impact and UV resistant
Bracket (0573 Series)	316 stainless steel
Lumen	550 lumen
Colour Temperature	5000K (White) / 3000K (Warm White)
Operating Voltage	Multivolt™ 12 / 24V DC
Power Consumption	7W (0.58A@12V / 0.29A@24V)
Cable	Recess: 500mm tinned marine cable Bracket: 2.5m tinned marine cable
Protection	IP67 (Completely Sealed)
Approvals	CE RCM





Sea Hawk-XLR LED Floodlights

1500 lumens of crisp, white, darkness -busting illumination with the proven Sea Hawk-XLR. Housings are precision injection moulded from thermally conductive ceramic polymer. This advanced material draws heat from internal electronics for reliable long-term operation and eliminates the need for an aluminium housing in this class of floodlight, removing corrosion risks in the harsh marine environment.

75x20°
1m6932000693
3m — 77 — 222 — 77
Sea Hawk-XLR

Lens Type	Black Housing	White Housing	
Spread	2LT 980 740-001	2LT 980 740-011	
Spot	2LT 980 740-201	2LT 980 740-211	
Housing Material	Corrosion proof therma	l polymer	
Lens Material	Grilamid® plastic, impact and UV resistant		
Bracket Material	316 Stainless Steel		
Lumen	1500 lumen		
Colour Temperature	5000K		
Operating Voltage	Multivolt™ 12 / 24V DC		
Power Consumption	18W (High) 2W (Low)		
Cable	2.5m tinned marine cable		
Protection	IP67 (Completely Sealed)		
Approvals	CE RCM		





















Hella marine introduces the low profile and powerful FMS LED deck lamps. These surface mount scene lamps are purpose designed to integrate discretely into tight spaces and exterior recesses, yet throw a huge amount of light wherever they are installed. With a protrusion of only 38mm, the FMS lamps are sleek and unobtrusive during the day, but make themselves very well-known at night!

Two light intensities are offered: the FMS1200 with 1200 lumens; and the FMS2500 with an even more powerful 2500 lumens. Both lamps offer even, close-range illumination directly underneath the lamp. The light is projected downwards at a fixed angle of 45 degrees, no brackets to adjust.

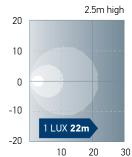
Energy efficient, completely sealed, shock and vibration resistant lighting. Advanced electronics provide consistent illumination and circuit protection across a range of inputs from 12/24V DC for an ultra-long service life.

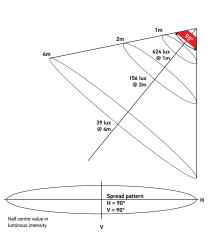
Lamp Type	Black Housing	White Housing
FMS1200	1GB 996 098-001	1GB 996 098-501
FMS2500	1GB 996 098-011	1GB 996 098-511

Housing Material	Die-cast aluminium, CoroSafe coating
Mounting	Surface mount
Lumen	FMS1200: 1200 lumen
	FMS2500: 2500 lumen
Colour Temperature	6500K
Operating Voltage	Multivolt™ 12 / 24V DC
Power Consumption	FMS1200: 14W (1.17A@12V DC / 0.58A@24V DC)
	FMS2500: 28W (2.33A@12V DC / 1.17A@24V DC)
Cable	500mm of twin core cable
Protection	IP6K9K, IP6K8
Approvals	ECE R10 RCM ADR/ GGVSEB



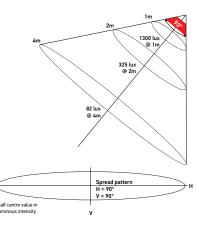
FMS1200 Light Distribution

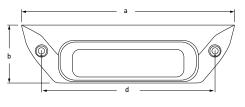





FMS2500 Light Distribution









Module 70

Offering 800 lumens of crisp white light for a low power consumption of 13W (1.08A @ 12V), the compact high technology lamps provide substantial power savings compared to 55W halogen lamps.

Durable and efficient LED floodlights offering power saving illumination, Hella marine Module 70 LED lamps offer state of the art technology and performance in a smaller housing.

The completely sealed module 70 series provides ultra durable Fit and Forget advantages with ongoing reliability in applications subject to high vibration, impact and shock loads.

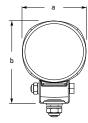
Lens Type	Black Housing	White Housing
Close Range	1G0 996 276-452	1G0 996 276-471
Housing Material	UV and impact resistan Die cast aluminium boo	
Lumen	800 lumen	
Colour Temperature	6500K	
Operating Voltage	Multivolt™ 12 / 24V DC	
Power Consumption	13W (<1.08A@12V / <0	.54A@24V)
Cable	2.0m of tinned marine of	cable
Protection	IP67 (Completely seale	d)

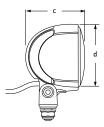












Dimensions

- a = 83mm (3.27")
- b = 110mm (4.33")
- c = 74mm (2.91")
- d = 83mm (3.27")





Module 70 PRO

Despite its small dimensions, the Module 70 PRO has high-performance LEDs that generate 2100 lumens of crisp white light while consuming just 21W of power. (1.75A @ 12V DC).

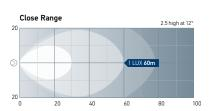
The housing is also finished in a premium Corosafe coating for even more resistance in extreme operating conditions.

The close-range lens offers a wide and even distribution, ideal for cockpit, foredeck and work area illumination. The long range lens is great for spotting objects in the distance.

Lens Type	Black Housing	White Housing
Close Range	1G0 996 476-541	1G0 996 476-521
Long Range	1G0 996 476-551	1G0 996 476-531
Housing Material	Die-cast aluminium, Co	oroSafe coating
Lumen	2100 lumen	
Colour Temperature	6500K	
Operating Voltage	Multivolt™ 12 / 24V DC	
Power Consumption	21W (1.75A@12V DC /	0.88A@24V DC)

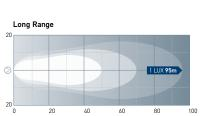
1m tinned marine cable

IP6K9K IP6K8 (Completely sealed)



Cable

Protection







- a = 83mm (3.27")
- b = 110mm (4.33")
- c = 74mm (2.91")
- d = 83mm (3.27")





















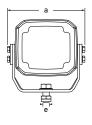


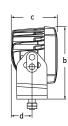
RokLUME 280 Heavy Duty Floodlight

RokLUME 280 LED floodlights were created for heavy duty work applications. High quality materials offer superior impact, shock, vibration, UV and corrosion resistance. NanoSafe coating adds an extra three layers of protection against corrosion, with the advantage of being non-stick for an easy to clean surface.

Advanced optics ensure that the right amount of light reaches the area it is most needed, with beam patterns designed to generate even illumination and avoid bright spots, dark patches or stray light rays that serve no useful purpose. Each lamp is fully sealed against dust and water ingress, making these work lights suitable for the harshest environments and ensuring an ultra long service life.

Lens Type	Part Number
Close Range	1GA 995 606-501
Long Range	1GA 995 606-511
Housing Material	Premium aluminium with NanoSafe non-stick coating
Bracket Material	Heavy Duty Stainless Steel
Lumen	4400 lumen
Colour Temperature	6500K
Power Consumption	56W
Operating Voltage	Multivolt™ 12 / 24V DC
Cable	DT socket (counter plug supplied)
Protection	IP6K8 & IP6K9K - (Protection against dust and high-pressure/steam jet cleaning)
Approvals	CE ECE R10 RCM CISPR 25 CLASS 5





Dimensions:

- a = 143mm (5.61")
- b = 133mm (5.24")
- c = 85mm (3.35")
- d = 38mm (1.50")
- e = 10mm (0.39)'





Close Range





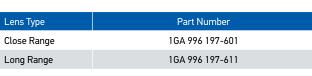


RokLUME 380 Heavy Duty 24V Floodlight

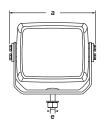
RokLUME 380 floodlights offer incredible performance and durability in the harshest conditions for hard working vessels. With 7500 lumen of light output in either close or long range beam options, the RokLUME 380 is suitable for a wide variety of installations.

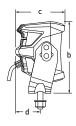
Purpose designed for commercial marine applications, the impact resistant, hard-coated polycarbonate lens and premium corrosionresistant aluminium housing ensure a long life.

The heavy duty stainless steel bracket features Nord-Lock washers and a rubber damping system to limit movement on high vibration vessels. The advanced optic systems provide powerful forward facing lighting.



20.19 114.190	10/1//01//
Housing Material	Premium aluminium with NanoSafe non-stick coating
Bracket Material	Heavy Duty Stainless Steel
Lumen	7500 lumen
Colour Temperature	5000K
Power Consumption	84W
Operating Voltage	20V – 32V DC (Nominal 24V)
Cable	2.0m double insulated silicone supply cable with bare ends
Protection	Reverse polarity and voltage spike protection IP6K8 & IP6K9K - (Protection against dust and high-pressure/steam jet cleaning)
Approvals	CE ECE R10 RCM CISPR 25 CLASS 4





Dimensions:

- a = 179mm (7.05")
- b = 148mm (5.80")
- c = 102mm (4.01")
- d = 51mm (2.0")
- e = 10mm (0.39)





Long Range

HypaLUME Floodlighting

A quantum technology leap for commercial vessels, HypaLUME is Hella marine's most powerful floodlight. Designed for applications where high output lighting in extreme environments are required. Comprehensive sealing and anti-corrosion measures have been taken to ensure the lamps withstand the toughest conditions. The premium aluminium housing is corrosion resistant with a non-stick and easy to clean surface coating.

A heavy duty Grilamid® lens offers unbeatable toughness against impacts and vibration while providing long term UV stability and resistance to commonly used chemicals for the life of the product. The HypaLUME is designed to operate over an extreme temperature range from -40°C to +50°C. The advanced thermal management draws heat away from the LEDs to maintain a long service life.


110 / 230V AC LED Floodlights

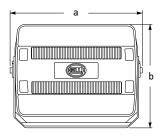
Lens Type	Part Number
Close Range	1GJ 958 334-011
Long Range	1GJ 958 334-021
Extra Wide	1GJ 958 334-031
Operating Voltage	100 to 240V AC
Power Consumption	300W

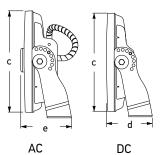
Operating Voltage	100 to 240V AC
Power Consumption	300W
Lumen	28000 lumen
Connection	Wieland RST Mini - 16A
Cable	Supplied with 2.0m of easy plug-in sheathed cable
Protection	P66 and IP67 (Protection against dust and high pressure water jets and temporary water immersion) Over-temperature protection
Approvals	CE, RCM, FCC, AS/NZS 60598.2.5

24 / 48V DC LED Floodlights

Lens Type	Part Number
Close Range	1GJ 011 872-501
Long Range	1GJ 011 872-511
Extra Wide	1GJ 011 872-521
Operating Voltage	22 to 52V DC
Power Consumption	260W
Lumen	25000 lumen
Connection	4 Pin Deutsch plug
Cable	Supplied with 1.8m of easy plug-in sheathed cable
Protection	IP6K9K (Fully sealed against dust and high-pressure / steam jet cleaning)
	Advanced thermal management. Reverse polarity, transient spike and over voltage protection







Dimensions 110 / 230V AC 24 / 48V DC a = 520mm (20.47") a = 520mm (20.47")

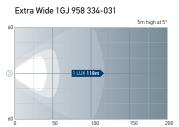
b = 380mm (15.9") b = 380mm (15.9") c = 359mm (14.13") c = 359mm (14.13") e = 180mm (7.08") d = 166mm (6.54")

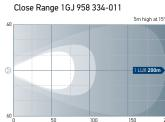


Wieland RST Mini Connection

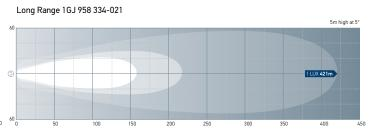


DT connection





Approvals













Close Range Lens



Long Range Lens



Extra Wide Lens









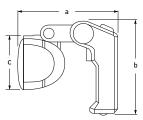
LED Hand Held Search Light

Hella marine hand held search lights are vital tools for night sailing and essential for spotting looming obstacles from a safe distance, or dependable light in an emergency. Integrated trigger switch and handle allows for morse code signalling.

Rugged construction and a CoroSafe coating system is specifically designed for the harsh marine environments. Multivolt™ technology ensures reliable illumination and lamp protection even under severe voltage fluctuations and low battery conditions. Advanced electronics provide reverse polarity, spike and over-voltage protection for long life and reliable operation.

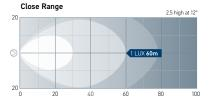
Lens Type	Black Housing
Close Range	1H0 996 476-512
Long Range	1H0 996 476-502

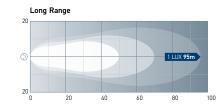
Housing Material	Die-cast aluminium, CoroSafe coating
Lumen	2500 lumen
Operating Voltage	Multivolt™ 12 / 24V DC
Cable	Spiral cable with cigarette plug (3.5m)
Power Consumption	30W (2.5@12V DC / 1.25A@24V DC)
Protection	IP6K9K IP6K8 (Completely sealed)



Dimensions

- a = 160mm (6.30")
- b = 145mm (5.71")
- c = 83mm (3.30")







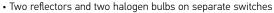






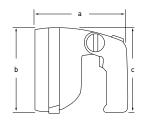
Halogen Twin Beam Hand Held Search Light

Hella marine hand held and fixed mount search lights are vital tools for night sailing and landing manoeuvres. Integrated trigger switch and handle allows for morse code signalling.



- Supplied with 1 x 12V / 55W & 1 x 12V / 100W 2 x 24V / 70W H3 sold separately
- Extended front edge for protection of the glass lens

Lens Type	Black Housing
Spot illumination	1H5 998 502-001
Housing Material	Shock & vibration resistant plastic.
Bulb	Bulb: 2 x 12V / 55W H3 (Included) or 2 x 24V / 70W H3 (Sold separately)
Mounting	Hand held. Deck mount base available.
Cable	Spiral cable with cigarette plug (3.5m)
Protection	IPX6



- a = 166mm (6.53")
- b = 154mm (6.06")
- c = 145mm (5.71")



Accessory	
Deck Mount Base	8HG 998 519-001

Ultra Beam Search

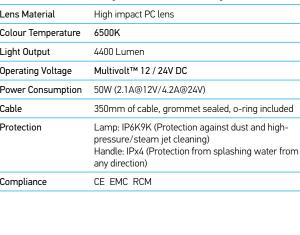
Cabin Controlled Search Light

The Ultra Beam search light is a through-roof mountable lamp, giving beam direction control from inside the cabin. The lamp features a powerful light output of 4400 lumen in a search light pattern for illumination distance of 310m @ 1 Lux. The proven mounting system offers operation in any direction from the comfort of the cabin or wheelhouse with 360° of rotation and 30° of vertical adjustment.

The unique corrosion proof housing provides exceptional durability and long-term reliability through unmatched corrosion resistance. Quality materials like the impact resistant polycarbonate lens and the premium aluminium housing ensure a long lifetime, and a maintenance-free lighting product.

This LED search light uses the same footprint and mounting situation as the Halogen series 1H3 998.502-02x. An upgrade is easily possible.

Lens Type	Part Number		
Spot illumination	1GA 995 606-091		
Installation	Designed for installations through cabin roofs		
Lens Material	High impact PC lens		
Colour Temperature	6500K		
Light Output	4400 Lumen		
Operating Voltage	Multivolt™ 12 / 24V DC		
Power Consumption	50W (2.1A@12V/4.2A@24V)		
Cable	350mm of cable, grommet sealed, o-ring included		
Protection	Lamp: IP6K9K (Protection against dust and high- pressure/steam jet cleaning) Handle: IPx4 (Protection from splashing water from any direction)		
Compliance	CE EMC RCM		















Dimensions

a = 115mm (4.53")

b = 86mm (3.39")

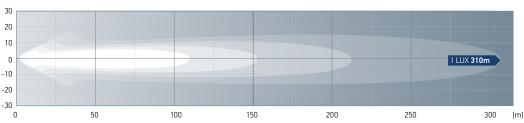
c = 129mm (5.1")

d = 38mm (1.5")e = 502mm (19.8")



Ultra Beam Search









NaviLED Navigation Lights

SETTING THE STANDARD

Hella marine's NaviLED range are the leaders in the marine Navigation signal lighting industry, having established an enviable reputation for superior light control and reliability.

Proven on the harshest waters worldwide, Hella marine LED Navigation Lamps provide power saving, highly visible and ultra durable lighting.

Navigation Lamps, often overlooked, are an essential component for any boat. Various rules dictate which lights are necessary for different types of vessels. For detailed information, refer to our Navigation Lamp Guide on page 36.





NaviLED, Superior Performance

Advanced LED optics deliver optimal horizontal and vertical light distribution according to international standards. Cut-off angles are ultra precise, clearly indicating a vessel's movement and heading.

Each Hella marine LED lamp is a completely sealed optoelectronic device. Proven design, precision engineering, and the use of high impact acrylic materials ensures superior resistance to water, impact, UV and general wear and tear.

All our Navigation Lamps feature extra thick lenses. Taking ultra durable lighting to a new level, Hella marine specifies Grilamid®, a high performance polyamide as a standard or optional lens choice. Grilamid® is a revolutionary transparent plastic with an exceptionally high impact strength and resistance to UV and chemical damage.

Multivolt™ circuitry provides a uniform level of intensity for reliable and safe illumination across a range of DC inputs such as 9-33 volts. Multivolt™ LED lamps can be connected to 12 or 24 volt systems without modification, providing full light performance and automatic compensation for low battery voltages and voltage drop over long cables and connections. Multivolt™ LED lamps are also reverse polarity and spike protected for enhanced durability even under severe voltage fluctuations.

We design our products to suppress electromagnetic interference, complying with the emission and immunity limits prescribed in international standards. This protects the radio, communication, navigation and other electrical equipment onboard from possible interference with our products.

Photometric Testing

NaviLED lamps are photometrically verified in our facility by a sophisticated goniometer to ensure compliance with the intensity and cut-off requirements of international navigation lamp standards.

After passing photometric testing and where required, a unique serial number is laser engraved onto the lens. This serial number is referenced to individual test reports which are electronically archived by Hella marine, ensuring international navigation lamp standards are consistently met.



Navigation Lamp Approvals

Hella marine navigation lamps comply with the International Regulations for Prevention of Collisions at Sea (IMO COLREG 72). Refer to our Navigation Lamp Guide on page 36.

This IMO compliance, together with supplementary national or regional requirements, is listed with each navigation lamp series throughout the catalogue.

Approval types:



Complies with IMO (International Maritime Organization) requirements under the International Regulations for the Prevention of Collisions at Sea. (IMO COLREG 72). IMO COLREG 72 forms the international basis for legal navigation lighting on vessels.



Complies with USCG (United States Coast Guard) requirements. Lamps carry a marking for minimum visible distance in nautical miles, e.g. USCG 2NM.



Approved under the Marine Equipment Directive (MED) 96/98/EC last modified by directive 2008/67/EC for use throughout Europe in all EC member states for both pleasure and commercial vessels.



Complies with ABYC (American Boat and Yacht Council) Navigation Lamp Standard C-5.



Suitable for vessels compliant with RCD (Recreational Crafts and Personal Watercraft Directive) 2013/53/EU. RCD promotes a single set of EU safety and technical requirements for new recreational vessels less than 24m in length within the European Community.



Approved for placement on UK ships. Carries the UK conformity mark for marine equipment, the 'Red Ensign'. Required from 1st January 2023.

Certifying bodies:



Approved by the German BSH (Bundesamt für Seeschifffahrt und Hydrographie) and carry BSH type approval numbers. BSH was formerly called DHI (Deutsches Hydrographisches Institut).



Approved by the Italian RINA (Registro Italiano Navale) authority.

























NaviLED Compact 2NM

Hella marine NaviLED products are the leaders in the marine navigation signal lighting industry, having established an enviable reputation for superior light control and reliability. NaviLED Compact Port, Starboard and Stern lamps with their 2NM visibility, cover vessel requirements up to 50m.

Designed with components that suppress possible interference, both emission as well as susceptibility to emissions, to the limits prescribed in international standards. This prevents possible interference with radio, communication, navigation and other electrical equipment on board.

Hella marine lamps are rated at IP67 and completely sealed. UV from the sun, corrosive salt air and constant vibration, these lamps are impervious to the marine environment.

Single Lamps (120mm of single core marine cable)

Lamp Type	Visibility	Black Shroud	White Shroud
Port	2NM	2LT 980 520-061	2LT 980 520-071
Starboard	2NM	2LT 980 520-261	2LT 980 520-271
Stern*	2NM	2LT 980 520-501	2LT 980 520-511

Single Lamps (2.5m of twin core marine cable)

Lamp Type	Visibility	Black Shroud	White Shroud
Port	2NM	2LT 980 520-081	2LT 980 520-091
Starboard	2NM	2LT 980 520-281	2LT 980 520-291
Stern*	2NM	2LT 980 520-531	2LT 980 520-541

*Stern lamps have a clear lens

Port & Starboard Pairs (120mm of single core marine cable)

Lamp Type	Visibility	Black Shroud	White Shroud
Port & Starboard	2NM	2LT 980 520-861	2LT 980 520-871

Housing Material	UV Resistant ASA polymer
Lens Material	Enhanced impact, UV resistant acrylic
Minimum Visible Distance	2NM (Yachts and Powerboats)
Operating Voltage	Multivolt™ 12 / 24V DC
Voltage Protection	Spike protected to +500 volts Reverse polarity protected to -700 volts
Power Consumption	Port / Starboard <2W combined - Stern <2W
Cable	Tinned marine cable
Protection	IP67 (Completely Sealed)
Approvals	BSH, IMO Col Reg 72, USCG, ABYC A-16, RCM, Maritime NZ, CE, RCD







- a = 71mm (2.80")
- b = 53mm (2.09")
- c = 33mm (1.30")
- d = 50mm (1.97")

NaviLED Deck Mount 2NM

NaviLED Deckmount Port and Starboard lamps with their 2NM visibility, cover vessel requirements up to 50m. Ultra low power consumption from the highly efficient LED light source, these lamps also provide exacting light intensity across a wide range of voltage inputs from 9V DC to 32V DC.

Lamp with Coloured Lens		Black Housing	White Housing
Port & Starboard (2NM)		2LT 980 620-801	2LT 980 620-811
Lamp with Clear Lens		Black Housing	White Housing
Port & Starboard (2NM)		2LT 980 620-901	2LT 980 620-911
Housing Material	U۷	Resistant ASA polyme	er
Lens Material	Enhanced impact, UV resistant acrylic		
Minimum Visible Distance	2NM (Yachts and Powerboats)		
Operating Voltage	Multivolt™ 12 / 24V DC		
Voltage Protection	Spike protected to +500 volts		
	Reverse polarity protected to -700 volts		
Power Consumption	Port / Starboard <2W combined.		
Cable	500mm of tinned marine cable		
Protection	IP67 (Completely Sealed)		
Approvals	IMO Col Reg 72, USCG, ABYC A-16, RINA, Maritime NZ, RCD		



















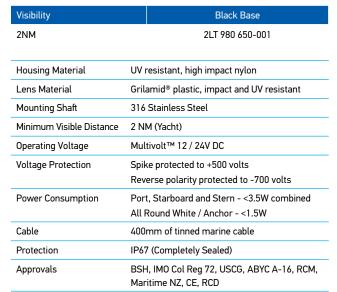


Dimensions: a = 90mm (3.54")b = 38.5 mm (1.52")c = 50mm (1.97")

NaviLED Tri-Colour 2NM

NaviLED Tri-Colour includes a 2NM rated Port, Starboard, Stern and separate Anchor function for sailing vessels under sail. Designed with components that suppress possible interference, both emission as well as susceptibility to emissions, to the limits prescribed in international standards. This prevents possible interference with radio, communication, navigation and other electrical equipment on board. Hella marine lamps are rated at IP67 and completely sealed. UV from the sun, corrosive salt air and constant vibration, these lamps are impervious to the marine environment.















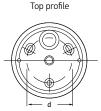












С

Side profile

Mounting Layout

Dimensions

a = 85mm (3.35")

b = 95mm (3.74")c = 75mm (2.95")

d = 050.8mm (2")

NaviLED Trio Windex Adaptor Nut Part Number: 9NM 958 988-402

Machined 316 stainless steel adaptor nut to install a Windex directly onto the LED Tri Colour mounting shaft. M12 (Mounting Shaft) to 5/16UNC. Female to female.































NaviLED PRO

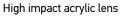
NaviLED PRO Port, Starboard, Masthead and Stern lamps cover vessel requirements up to 50m.

Designed with components that suppress possible interference, both emission as well as susceptibility to emissions, to the limits prescribed in international standards. This prevents possible interference with radio, communication, navigation and other electrical equipment on board.

Hella marine lamps are rated at IP67 and completely sealed. UV from the sun, corrosive salt air and constant vibration, these lamps are impervious to the marine environment.

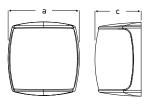
Grilamid® plastic, impact and UV resistant lens

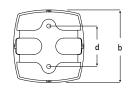
-	-		
Lamp Type	Visibility	Black Shroud	White Shroud
Port	2NM	2LT 959 900-601	2LT 959 900-611
Starboard	2NM	2LT 959 908-601	2LT 959 908-611
Stern	2NM	2LT 959 909-601	2LT 959 909-611



Lamp Type	Visibility	Black Shroud	White Shroud
Port	2NM	2LT 959 900-501	2LT 959 900-511
Starboard	2NM	2LT 959 908-501	2LT 959 908-511
Stern	2NM	2LT 959 909-501	2LT 959 909-511
Port	3NM	2LT 959 900-201	2LT 959 900-211
Starboard	3NM	2LT 959 908-201	2LT 959 908-211
Stern	3NM	2LT 959 909-201	2LT 959 909-211

Visibility	2NM Powerboat and Yacht 3NM Powerboat Only		
Lens Material	Grilamid® plastic, impact and UV resistant High impact acrylic		
Operating Voltage	Multivolt™ 12 / 24V DC		
Voltage Protection	Spike protected to +500 volts Reverse polarity protected to -700 volts		
Power Consumption	Port, Starboard and Stern <3.2W combined		
Cable	2.5m of tinned marine cable		
Protection	IP67 (Completely Sealed)		
Approvals	Wheelmark (MED), BSH, ABYC A-16, Red Ensign, RCM		





Dimensions

a = 87mm (3.43")

b = 90mm (3.54")

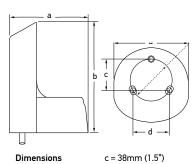
c = 57mm (2.25")

d = 50mm (1.97")

NaviLED PRO Deck Mount Adaptor

The NaviLED PRO Deck Mount Adaptor allows the NaviLED PRO lamps to be mounted on a horizontal surface.

Black Housing	White Housing
8HG 241 287-802	8HG 241 287-812



a = 90mm (3.54")b = 128mm (5.0") c = 38mm (1.5")d = 44mm (1.73")e = 50.8mm (2.0")



NaviLED PRO Masthead

All Hella marine products are designed with components that suppress possible interference, both emission as well as susceptibility to emissions, to the limits prescribed in international standards. This prevents possible interference with radio, communication, navigation and other electrical equipment on board.

Hella marine lamps are rated at IP67 and completely sealed. UV from the sun, corrosive salt air and constant vibration, these lamps are impervious to the marine environment.

Grilamid® plastic, impact and UV resistant lens









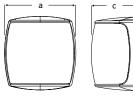


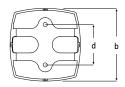












Dimensions

- a = 87mm (3.43")
- b = 90mm (3.54")
- c = 57mm (2.25")
- d = 50mm (1.97")

Lamp Type	Visibility	Black Shroud	White Shroud	
Masthead	3NM	2LT 959 940-601	2LT 959 940-611	
Masthead	5NM	2LT 959 940-401	2LT 959 940-411	
Visibility	3NM F	3NM Powerboat Only		
	5NM F	5NM Powerboat Only		
Lens Material	Grilam	Grilamid® plastic, impact and UV resistant		
Operating Voltage	Multiv	Multivolt™ 12 / 24V DC		
Voltage Protection	Spike	Spike protected to +500 volts		
	Revers	Reverse polarity protected to -700 volts		
Power Consumption	n 3NM ·	3NM <2.5W (0.2A@12V)		
	5NM 4	4W		
Cable	2.5m	2.5m of tinned marine cable		
Protection	IP67 ((IP67 (Completely Sealed)		
Approvals		Wheelmark (MED), BSH (3NM), IMO Col Reg 72,		
		USCG, ABYC C-5 (5NM), Maritime NZ, CE, Red Ensign, RCM		
		<u> </u>		





NaviLED PRO Bi-Colour 2NM

NaviLED PRO Bi-Colour lamps cover vessel requirements up to 50m. Hella marine takes navigation lighting very seriously. Often a grudge fitment to comply with the rules, these lights are extremely important when navigating at night.

Designed with components that suppress possible interference, both emission as well as susceptibility to emissions, to the limits prescribed in international standards. This prevents possible interference with radio, communication, navigation and other electrical equipment on board.





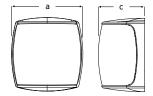


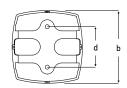












- a = 87mm (3.43")
- b = 90mm (3.54")
- c = 57mm (2.25")
- d = 50mm (1.97")



Lamp Type	Visibility	Black Shroud	White Shroud	
Bi-Colour	2NM	2LT 959 941-001	2LT 959 941-011	
Visibility	2NM F	2NM Powerboat and Yacht		
Lens Material	Grilan	Grilamid® plastic, impact and UV resistant		
Minimal Visible Dista	ance 2NM (2NM (Yachts and Powerboats)		
Operating Voltage	Multiv	Multivolt™ 12 / 24V DC		
Voltage Protection	Spike	Spike protected to +500 volts		
	Rever	se polarity protected to	-700 volts	
Power Consumptio	n Less	Less than 2 W (<0.17A@12V / <0.08A@24V)		
Cable	2.5m	2.5m of tinned marine cable		
Protection	IP67 (IP67 (Completely Sealed)		
Approvals		Wheelmark (MED), BSH, IMO Col Reg 72, USCG, Maritime NZ, CE, Red Ensign, RCM		



























NaviLED 360 Compact

All Round White Navigation Lamp

NaviLED 360 PRO 2NM Series All Round Navigation Lamps have a low profile surface mount design, and are available in White, Green and Red.

Designed with components that suppress possible interference, both emission as well as susceptibility to emissions, to the limits prescribed in international standards. This prevents possible interference with radio, communication, navigation and other electrical equipment on board.

Ultra low power consumption from the highly efficient LED light source, these lamps also provide exacting light intensity across a wide range of voltage inputs from 12 / 24V DC.



Anchor Lamps with Compact Surface Mount Base

Height	Visibility	Black Base	White Base
56mm (2.2")	2NM	2LT 980 960-001	2LT 980 960-011



Fixed Pole Anchor Lamps

Overall Length	Visibility	Black Base	White Base
167mm (6")	2NM	2LT 980 960-201	2LT 980 960-211
205mm (8")	2NM	2LT 980 960-231	2LT 980 960-241



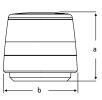
Fold Down Anchor Lamps

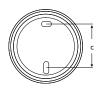
Overall Length	Visibility	Black Base	White Base
205mm (8")	2NM	2LT 980 960-281	2LT 980 960-291
315mm (12")	2NM	2LT 980 960-301	2LT 980 960-311
510mm (20")	2NM	2LT 980 960-321	2LT 980 960-331
605mm (24")	2NM	2LT 980 960-341	2LT 980 960-351
865mm (34")	2NM	2LT 980 960-361	2LT 980 960-371
1015mm (40")	2NM	2LT 980 960-461	2LT 980 960-471



Overall Length	Visibility	Black Base	White Base
610mm (24")	2NM	2LT 980 960-401	2LT 980 960-411
1080mm (42")	2NM	2LT 980 960-421	2LT 980 960-431
1380mm (54")	2NM	2LT 980 960-441	2LT 980 960-451

Housing Material	Corrosion, UV and impact resistant plastic
Lens Material	Grilamid® plastic, impact and UV resistant
Minimum Visible Distance	2NM
Operating Voltage	Multivolt™ 12 / 24V DC
Power Consumption	1W
Cable	2 core tinned marine cable
Protection	IP67 (Completely sealed)
Approvals	IMO Col Reg 72, Wheelmark, USCG, ABYC C-5, Maritime NZ, CE, Red Ensign





Dimensions

- a = 56mm (2.20")
- b = 60mm (2.36")
- c = 33mm (1.30")(mounting holes)

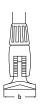




Dimensions

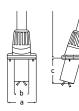
- a = 34mm (1.34")
- b = 75mm (2.95")





Dimensions

- a = 56mm (2.2")
- b = 52mm (2.05")



- a = 58mm (2.29")
- $b = \emptyset 30mm (1.19")$
- c = 54mm (2.13")

NaviLED 360 PRO 2NM

All Round White, Green and Red

NaviLED 360 PRO 2NM Series All Round Navigation Lamps have a low profile surface mount design, and are available in White, Green and Red.

All Hella marine products are designed with components that suppress possible interference, both emission as well as susceptibility to emissions, to the limits prescribed in international standards. This prevents possible interference with radio, communication, navigation and other electrical equipment on board.

Hella marine lamps are rated at IP67 and completely sealed. UV from the sun, corrosive salt air and constant vibration, these lamps are impervious to the marine environment.

Anchor and All Round Lamps with Wide Base

Light Colour	Visibility	Black Base	White Base
White	2NM	2LT 980 910-121	2LT 980 910-131
Red	2NM	2LT 980 910-521	2LT 980 910-531
Green	2NM	2LT 980 910-321	2LT 980 910-331

COLREG and Wheelmark Certified All Round Lamps

	····
Housing Material	Corrosion, UV and impact resistant plastic
Lens Material	Grilamid® plastic, impact and UV resistant
Minimum Visible Distance	2NM
Operating Voltage	Multivolt™ 12 / 24V DC
Power Consumption	1.5W
Cable	1.4m of tinned marine cable
Protection	IP67 (Completely sealed)
Approvals	IMO Col Reg 72, Wheelmark, USCG, ABYC C-5, Maritime NZ, CE, Red Ensign















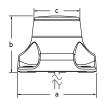


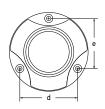










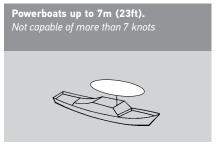


- a = 90mm (3.54")
- b = 68mm (2.68")
- c = 53mm (2.09")
- d = 66mm (2.60")(mounting holes)
- e = 57mm (2.24") (mounting holes)


IMO COLREG 72 Lights and Visibility - Powerboats

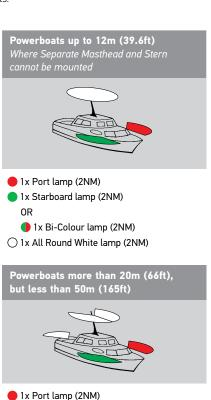
IMO COLREG requirements for navigation lighting on powerboats less than 50m (165ft) LOA (Length Overall).

Note - Sailboats under motor adopt the rules for Powerboats.



1x All Round White





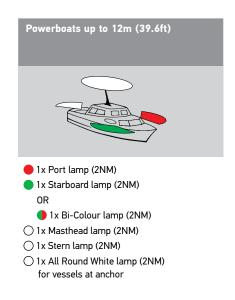
1x Starboard lamp (2NM) 1x Masthead lamp (5NM)

for vessels at anchor

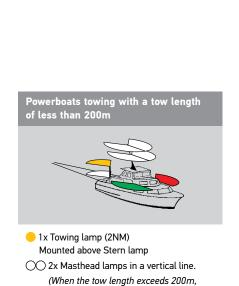
A vessel less than 50m (165ft)

1x Stern lamp (2NM) 1x All Round White lamp (2NM)

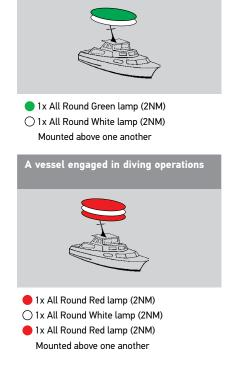
engaged in trawling

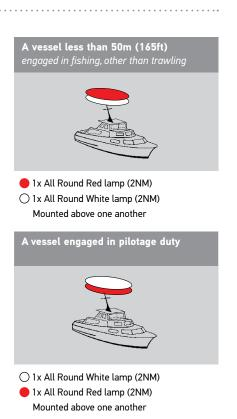


The following images depict ADDITIONAL lighting requirements for specific activities:



3x Masthead lamps in a vertical line)






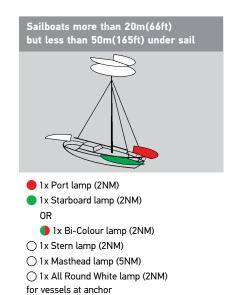
IMO COLREG 72 Lights and Visibility - Sailboats

IMO COLREG requirements for navigation lighting on sailboats less than 50m (165ft) LOA (Length Overall).

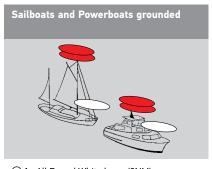
Note - Sailboats under motor adopt the rules for Powerboats.



- 1x Tri-Colour lamp (2NM)
- 1x Masthead lamp (3NM)
- 1x All Round White lamp (2NM) for vessels at anchor



The following images depict ADDITIONAL lighting requirements for specific activities:




1x All Round White lamp (2NM) 2x All Round Red lamp (2NM)

Mounted above one another

2x All Round Red lamp (2NM)

Mounted above one another

Sailboats and Powerboats not under command (NUC)





Interior Lighting

LIGHTING YOUR LIFESTYLE

Designing or retrofitting your vessels lighting plays an important part of creating your perfect lifestyle / workspace environment.

Hella marine's interior lighting range presents a versatile selection of luminaires designed to meet various applications. Every product in this range benefits from our three decades of expertise in LED technology, assuring you that you're choosing a lamp crafted by industry experts.

Choosing the perfect lighting solution demands thoughtful deliberation. Continue reading to uncover how Hella marine lights can genuinely transform your experience.

Light Output

While lumens, measured in lumens, are often heavily promoted for modern downlights, they usually provide a poor indication of whether a light will meet your requirements. While total lumens do matter to some extent, there are more crucial factors to consider.

Beam Angle/Lux @ Distance

For any given lumen count, a change to the beam angle will produce a higher lux, but over a smaller area. Narrow angle lamps are best when used to highlight a specific object with high intensity, or when the lamp is mounted up high. Wide beam angle lights are used for general purpose lighting to spread the light as wide as possible, and or where height is restricted and/or the lights need to spread as soon as possible.





Colour Temperature or 'CCT'

This is the measure of how 'Warm' or 'Cool' the light appears. Measured on a scale of Kelvin, similar to temperature, hence the association. Warmer tones, in the 2700K to 3000K range, replicate traditional halogen filament lighting and suit where the atmosphere is designed to be cosy and inviting; Saloons and Cabins. Cooler tone, in 4500K - 5500K range, would typically be where work is taking place, or where people need to be alert; Galleys, heads and cockpits.

Colour Rendering index or 'CRI'

LED lighting is significantly more efficient than traditional lighting sources, and a core reason for that is due to the fact that LEDs don't produce light on all spectrums. Isolated frequencies are produced that appear white to various degrees (see CCT above), but in doing so, can cause colours to appear washed out. Quality LED luminaries like the Hella marine interior range, will select LED chips that replicate more of the frequencies across the colour spectrum, which in turn means that the reflected light will produce more vibrant colours, and similar to sunlight.

Materials / Sealing

Hella marine interior lamps are all fully sealed, allowing for these lamps to be fitted to any interior or exterior space. Being sealed is only the start, as our lamps are inpervious to UV and offer mainly polymer construction. Where metal trims are required, these are typically 316 Stainless Steel, which retains its look after many years with only the occasional wipe down.



Original cabin lighting.



EuroLED 75 lighting upgrade.

Electro Magnetic Interference (EMI)

All active electronic devices, including LED products, create some degree of EMI. The danger comes when this interference occurs in the frequency range between 156 MHz and 165 MHz, used by marine VHF and AIS systems. This can potentially compromise communication, with major operational consequences posing a serious safety risk.



However, by utilizing LED products that are purposefully engineered to mitigate EMI, owners can proactively steer clear of potential issues. As a result, regional and international regulatory authorities have established precise standards for LED lighting utilized on boats, particularly in the context of maritime navigation and radio communications equipment.

In the interest of safety, boat owners should prioritize the verification of both exterior and interior LED lamps to ensure they adhere to maritime EMI standards. In cases where they do not meet these standards, upgrading to high-quality models that do can be a straightforward retrofit process. Moreover, such an upgrade offers additional advantages, including increased durability, brighter illumination, and an extended lifespan that these products provide.









EuroLED 95 Down Lights

Spring / Screw Mount

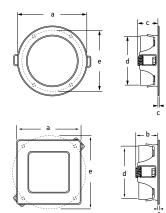
The low-profile stainless-steel trim, available in both square and round, is highly polished to super yacht standards, but without the super yacht price tag. EuroLED 95 down lights are readily dimmable and offer spring and screw mounting options designed for easy installation.

A high colour rendering index of 80+ ensures object and surface colours are replicated naturally. The optional dual colour lamp enhances the offering. Choose to combine with either Red, which enhances night-time visibility and functionality, or Blue, which creates a feeling of calm and adds 'wow-factor' to white gel coats. Low EMC noise ensures that these lamps won't interfere with radio communications.



Round Lamps - Spring Mount

	_	
Light Colour	Mounting	Stainless Steel Trim
White / Red	Spring	2JA 958 340-101
Warm White / Red	Spring	2JA 958 340-121
White / Blue	Spring	2JA 958 340-111
Warm White / Blue	Spring	2JA 958 340-131
White	Spring	2JA 958 340-011
Warm White	Spring	2JA 958 340-021



Spring Mount, Stainless Trim

Square Lamps - Spring Mount **Light Colour** Mounting Stainless Steel Trim White / Red Spring 2JA 958 340-601 Warm White / Red Spring 2JA 958 340-621 White / Blue 2JA 958 340-611 Spring Warm White / Blue 2JA 958 340-631 Spring White Spring 2JA 958 340-511 Warm White Spring 2JA 958 340-521

	Round	Square		
a	95mm (3.74")	80mm (3.14")		
b	30mm (1.1	30mm (1.11") Spring		
С	2mm (0.0	2mm (0.07") Spring		
с	6mm (0.23") Screw			
d	72mm (2.83")			
е	80mm (3.14")			



Dual Colour

Single Colour



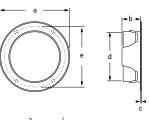
Single Colour

Dual Colour

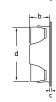
Round Lamps - Screw Mount

Light Colour	Mounting	White Trim	Stainless Steel Trim
White / Red	Screw	2JA 958 340-061	2JA 958 340-161
White / Blue	Screw	2JA 958 340-081	2JA 958 340-181
Warm White / Red	Screw	2JA 958 340-071	2JA 958 340-171
Warm White / Blue	Screw	2JA 958 340-091	2JA 958 340-191

Screw Mount, White/Stainless Trim



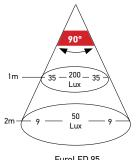




Square Lamps - Screw Mount

Light Colour	Mounting	White Trim	Stainless Steel Trim
White / Red	Screw	2JA 958 340-561	2JA 958 340-661
White / Blue	Screw	2JA 958 340-581	2JA 958 340-681
Warm White / Red	Screw	2JA 958 340-571	2JA 958 340-671
Warm White / Blue	Screw	2JA 958 340-591	2JA 958 340-691

Trim Material	UV resistant plastic or 316 Polished Stainless Steel
Lumen	420 lumen
Beam Angle / CRI	90° / 85 CRI
Operating Voltage	Multivolt™ 12 / 24V DC
Power Consumption	<6W (0.5A@12V / 0.25A@24V)
Colour Temperature	5000K (White), 2700K (Warm White)
Dimming	Via PWM
Cable	120mm tinned marine cable
Protection	IP6K9K (Completely sealed) IP67
Approvals	CE RCM EN60945:2002



EuroLED 95



EuroLED 75 Down Lights

Spring / Screw Mount









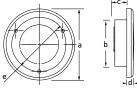
The EuroLED 75 uses a highly efficient optical system that produces a very wide and even illumination that is specifically designed to reduce individual light source glare, which can lead to discomfort and eye strain.

EuroLED 75 is available in warm (2700K) or neutral (5000k) White light which will beautifully enhance the materials chosen for your vessel. Additional dual colour option available with Red LEDs to allow a low light mode for navigation at night. Screw or spring mount options and using a standard 50mm / 2" cut out make new or refit installation a breeze.

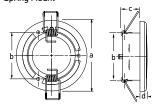
Completely sealed so can be used for interior and exterior, wet or dry locations. These lamps are impervious to the marine environment and can be fitted throughout the vessel, maintaining a consistent appearance.

EuroLED 75 - Round









	Round	Square		
а	75mm (2.95")	60mm (2.36")		
b	50mm (1.96") Screw			
b	54mm (2.1	54mm (2.12") Spring		
С	16mm (0.63) Screw			
С	21mm (0.82") Spring			
d	7mm (0.29")			
е	57mm (2.24")	64mm (2.51")		

Round Lamps - Dual Colour

Light Colour	Voltage	Mount Type	White Plastic Trim	Stainless Steel Trim
Red / White	12V	Screw	2JA 015 247-011	2JA 015 247-021
Red / Warm White	12V	Screw	2JA 015 247-111	2JA 015 247-121
Red / White	12V	Spring Clip	2JA 015 247-511	2JA 015 247-521
Red / Warm White	12V	Spring Clip	2JA 015 247-611	2JA 015 247-621



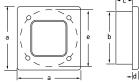
Round Lamps - Single Colour

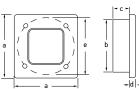
Light Colour	Voltage	Mounting	White Plastic Trim	Stainless Steel Trim
White	12V	Screw	2JA 958 110-011	2JA 958 110-021
White	24V	Screw	2JA 958 110-111	2JA 958 110-121
Warm White	12V	Screw	2JA 958 109-011	2JA 958 109-021
Warm White	24V	Screw	2JA 958 109-111	2JA 958 109-121
White	12V	Spring	2JA 958 110-511	2JA 958 110-521
White	24V	Spring	2JA 958 110-611	2JA 958 110-621
Warm White	12V	Spring	2JA 958 109-511	2JA 958 109-521
Warm White	24V	Spring	2JA 958 109-611	2JA 958 109-621





EuroLED 75 - Square





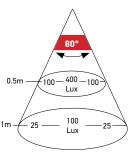
Square Lamps - Single Colour

Light Colour	Voltage	Mounting	White Plastic Trim	Chrome Plastic Trim
White	12V	Screw	2JA 015 014-011	2JA 015 014-021
White	24V	Screw	2JA 015 014-111	2JA 015 014-121
Warm White	12V	Screw	2JA 015 014-211	2JA 015 014-221
Warm White	24V	Screw	2JA 015 014-311	2JA 015 014-321









EuroLED 75

Trim material	UV resistant plastic or 316 Polished Stainless Steel
Lumen	190 lumen
Beam Angle / CRI	80° / 85 CRI
Operating Voltage	12V DC or 24V DC voltage options
Power Consumption	<3W (<0.19A @ 12V DC / <0.1A @ 24V DC)
Colour Temperature	5000K (White), 2700K (Warm White)
Dimming	Via PWM or Voltage Resistive dimmer
Cable	120mm tinned marine cable
Protection	IP6K7 & IP6K9K (Completely sealed)
Approvals	CE RCM EN60945:2002











EuroLED 130 Lamps

Dual Colour EuroLED 130 Lamps (w/ touch switch)

Light Colour	White shroud	Black Trim
White / Red	2JA 959 950-121	2JA 959 950-111
White / Blue	2JA 959 951-121	2JA 959 951-111



Light Colour	White shroud	Black Trim
White	2JA 959 950-521	2JA 959 950-511

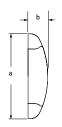
Single Colour EuroLED 130 Lamps (without switch)

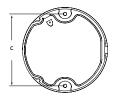
Light Colour	White shroud	Black Trim	
White	2JA 959 820-521	2JA 959 820-511	
Lens material	UV resistant enhanced in	npact acrylic	
Trim material	Heavy duty nylon	Heavy duty nylon	
Colour Temperature	5000K (White)		
Operating Voltage	Multivolt™ 12 / 24V DC		
Power Consumption	4.0W (0.33A@12V / 0.16A@24V)		
Cable	2.5m of tinned marine cable		
Protection	IP67 (Completely Sealed)	IP67 (Completely Sealed)	
Approvals	ISO 8846 (Ignition Protection)		





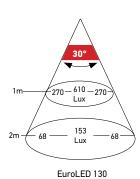
EuroLED 130 Shroud Black 9HD 959 027-002 White 9HD 959 027-012





Dimensions:

- a = 129.5mm (5.10")
- b = 29.5mm (1.16")
- c = 110mm (4.33")











EuroLED 150 Lamps

Dual Colour EuroLED 150 Lamps (w/ touch switch)

Light Colour	White Plastic Trim	Stainless Steel Trim
White / Red	2JA 980 630-001	2JA 980 630-011
Warm White / Red	2JA 980 630-101	2JA 980 630-111
White / Blue	2JA 980 630-201	2JA 980 630-211

Single Colour EuroLED 150 Lamps (w/ touch switch)

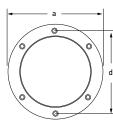
Light Colour	White Plastic Trim	Stainless Steel Trim
White	2JA 980 630-501	2JA 980 630-511
Warm White	2JA 980 630-601	2JA 980 630-611

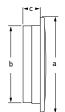
Single Colour EuroLED 150 Lamps (without switch)

el Trim	
-511	
-611	
UV resistant enhanced impact acrylic	
UV resistant plastic or 316 Polished Stainless Steel	
5000K (White) 3000K (Warm White)	
Multivolt™ 12 / 24V DC	
4.0W (0.33A@12V / 0.16A@24V)	

500mm of tinned marine cable

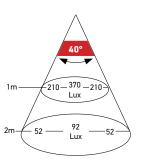
IP67 (Completely Sealed)





Dimensions:

- a = 150mm (5.90")
- b = 124mm (4.88")
- c = 20mm (0.79")
- d = 135mm (5.31")



EuroLED 150

Cable

Protection

Surface Mount Strip Lamps

Offering exceptional light output, these low-profile lamps are an ideal replacement for bulky fluorescent lighting. Producing 250 lumen (White) and offering a leading CRI rating of 85, these LEDs will enhance the appearance of your vessel and provide bright and accurate illumination. With a choice of light temperatures between 5000K White and 2700K Warm White. Bright white LEDs are best for enhanced brightness in areas like galleys and the helm, while the warm white LEDs create a cozy atmosphere, bringing out the best in wooden furniture. Dual Colour options are Red, for enhanced night vision, or Blue for the wow factor.

The sealed switch system prevents moisture and other contaminants from affecting electronics. Fastenings at each end of the lamp body are covered by Snap-On end caps for a clean and modern appearance.

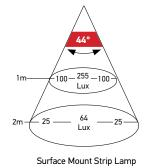
Surface mount strip lamps (w/ switch)

Light Colour	12V	24V
White	2JA 958 123-001	2JA 958 123-401
White / Red	2JA 958 121-001	2JA 958 121-401
White / Blue	2JA 958 121-011	2JA 958 121-411
Warm White	2JA 958 123-101	2JA 958 123-501
Warm White / Red	2JA 958 121-101	2JA 958 121-501
Warm White / Blue	2JA 958 121-111	2JA 958 121-511

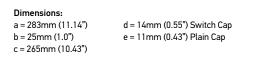
Surface mount strip lamps (without switch)

Light Colour	12V	24V
White	2JA 958 124-001	2JA 958 124-401
Warm White	2JA 958 124-101	2JA 958 124-501

Lens Material	UV resistant enhanced impact acrylic
Colour Temperature	5000K (White), 2700K (Warm White)
Power Consumption	<3.0W (<0.25A @ 12V / <0.16A @ 24V)
Operating Voltage	12V DC or 24V DC
Dimming	Hella marine Dimmer 5XA 998 572-001 (Not recommended for 2JA 958 121-xxx Dual colour lamp series)
Cable	500mm of tinned marine cable
Protection	IP67 (Completely Sealed)
Installation	Surface Mount
Approvals	CE



Dimensions: a = 283mm (11.14")



















Strip Lamp Accessories

Accessory	Part Number
45° Mounting Bracket White	8HG 958 000-011
45° Mounting Bracket Charcoal	8HG 958 000-021



45° Mounting Bracket White









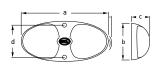


DuraLED 12

The DuraLED 12 lamps are surface mounted and feature a unique installation system where the fastening load is taken up by a heavy-duty nylon bush to eliminate possible stress on the lamp housing. Purposely designed for engine rooms, storage lockers, lazarettes and applications where reliability must not be compromised.

Low EMC noise ensures that these lamps won't interfere with radio communications. Completely sealed to ISO 8846 and have protection against ignition of surrounding flammable gases. This means they can be used in high risk areas, interior and exterior, wet or dry locations. These lamps are impervious to the marine environment and can be fitted throughout the vessel, maintaining a consistent appearance.

Light Colour	Switch	Non Switch		
White	2JA 980 704-001	2JA 959 700-101		
Installation	Surface mount with ro	Surface mount with robust bush mount		
Lens material	UV resistant enhanced	UV resistant enhanced impact acrylic		
Shroud Material	Heavy duty nylon	Heavy duty nylon		
Colour Temperature	5000K (White)	5000K (White)		
Power Consumption	<2.5W (<0.20A @ 12V	<2.5W (<0.20A @ 12V / <0.10A @ 24V)		
Voltage Protection		Spike protected to +500 volts		
	Reverse polarity prote	Reverse polarity protected to -700 volts		
Operating Voltage	Multivolt™ 12 / 24V D	Multivolt™ 12 / 24V DC		
Cable	500mm of tinned mari	500mm of tinned marine cable		
Protection	IP67 (Completely Seal	IP67 (Completely Sealed)		
Approvals	CE ISO 8846 (Ignition	CE ISO 8846 (Ignition protection)		



Dimensions

- a = 140mm (5.51")
- b = 65mm (2.56")
- c = 32mm (1.26")
- d = 47mm (1.85")

120°
0.5m 12 - 224 - 12 Lux
1m 3 — 56 Lux — 3
5000 K - 12 I FD

5000 K - 12 LED







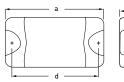


DuraLED 20 / 36

DuraLED lamps provide powerful white light, a safe, energy efficient and reliable alternative to incandescent and fluorescent lighting.

Low EMC noise ensures that these lamps won't interfere with radio communications. Completely sealed to ISO 8846 and have protection against ignition of surrounding flammable gases. This means they can be used in high risk areas, interior and exterior, wet or dry locations. These lamps are impervious to the marine environment and can be fitted throughout the vessel, maintaining a consistent appearance.

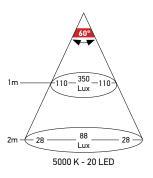
Light Colour	20 / Spread lens	36 / Spread lens	
White	2JA 980 608-001	2JA 959 037-521	
Installation	Surface mount with ro	bust bush mount	
Lens material	UV resistant enhanced	UV resistant enhanced impact acrylic	
Colour Temperature	6500K (White) DuraLE	6500K (White) DuraLED 20	
	5000K (White) DuraLE	5000K (White) DuraLED 36	
Operating Voltage	Multivolt™ 12 / 24V D	Multivolt™ 12 / 24V DC	
Voltage Protection		Spike protected to +500 volts Reverse polarity protected to -700 volts	
Power Consumption	20 LED <4W (<0.33A	20 LED <4W (<0.33A @ 12V / <0.17A @ 24V)	
	36 LED <7W (<0.51A	36 LED <7W (<0.51A @ 12V / <0.28A @ 24V)	
Cable	2.5m of tinned marine	2.5m of tinned marine cable	
Protection	IP67 (Completely Seal	IP67 (Completely Sealed)	
Approvals	CE ISO 8846 (Ignition	CE ISO 8846 (Ignition protection)	

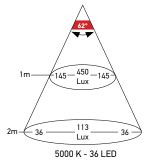




Dimensions

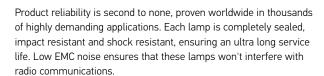
- a = 177mm (6.97")
- b = 100mm (3.94")
- c = 30mm (1.18")
- d = 148mm (5.83")





DuraLED 50 Low Profile (LP)

Purposely designed for engine rooms, storage lockers, lazarettes and heavy-duty applications where reliability must not be compromised. Advanced lens and optic engineering ensures an extremely wide spread of light without glare or harsh point sources.



The DuraLED 50 lamps are completely sealed to ISO 8846 and have protection against ignition of surrounding flammable gases. This means they can be used in high-risk areas, interior and exterior, wet or dry locations.

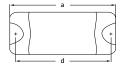
Light Colour	Spread lens	Wide Spread lens	
White	2JA 980 629-001	2JA 980 629-501	
Blue	2JA 980 629-111		
Installation	Surface mount with rob	Surface mount with robust bush mount	
Lens material	UV resistant enhanced impact acrylic		
Colour Temperature	5000K (White)		
Operating Voltage	Multivolt™ 12 / 24 DC		
Voltage Protection	Spike protected to +500 volts Reverse polarity protected to -700 volts		
Power Consumption	<12W		
Cable	2.5m of tinned marine cable		
Protection	IP67 (Completely Sealed)		
Approvals	CE ISO 8846 (Ignition protection)		





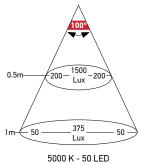




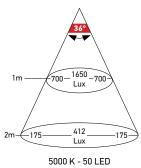




- a = 222mm (8.74")
- b = 96mm (3.78")
- c = 25mm (0.98")
- d = 193mm (7.60")



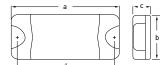




Spread

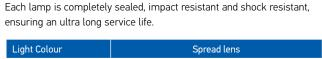
DuraLED 50 Red / White

DuraLED lamps provide powerful White or Red light, a safe, energy efficient and reliable alternative to incandescent and fluorescent lighting. The secondary red LED colour also adds increased functionality by enhancing night time visibility.



Dimensions:

- a = 222mm (8.66")
- b = 96mm (3.78")
- c = 31mm (1.22")
- d = 193mm (7.60")



White / Red	2JA 980 604-061
Installation	Surface mount with robust bush mount
Lens material	UV resistant enhanced impact acrylic
Colour Temperature	5000K (White) and Red
Operating Voltage	Multivolt™ 12 / 24 DC
Voltage Protection	Spike protected to +500 volts, Reverse polarity protected to -700 volts
Power Consumption	<10W (<0.80A @ 12V / <0.39A @ 24V)
Cable	0.5m of tinned marine cable
Protection	IP67 (Completely Sealed)
Approvals	CE ISO 8846 (Ignition protection)

























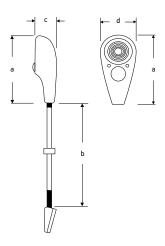
LED Flexi Chart / Reading Lamps

LED Chart/Reading lamps offer energy efficient lighting for a variety of interior applications, including chart table and navigation area lighting, berth lighting and adjustable reading lights.

A UV and Impact resistant plastic housing, and a 316SS arm makes these lamps extraordinarily robust. Low EMC noise ensures that these lamps won't interfere with radio communications.

The chart lamps are rated IP53 and are suitable for areas that may be exposed to rain or similar wet environments.

Light Colour	150mm Shaft	400mm Shaft	
White / Red	2JA 343 720-522	2JA 343 720-622	
White	2JA 346 720-022	2JA 346 720-122	
Red		2JA 343 720-152	
Housing Description	UV and impact resis	UV and impact resistant plastic	
Arm material	Single colour - Coa	Single colour - Coated steel arm	
	Dual colour red / wl	Dual colour red / white - 316 stainless arm	
Operating Voltage	Multivolt™ 12 / 24V	Multivolt™ 12 / 24V DC	
Power Consumption	<2W (<0.16A@12V	<2W (<0.16A@12V / <0.08A@24V)	
Cable	120mm of cable	120mm of cable	
Protection	IP53	IP53	
Approvals	CE		



Dimensions:

- a = 104mm (4.09")
- b = 150mm (5.91") 400mm (15.75")
- c = 36mm (1.42")
- d = 46mm (1.81")



Dual colour LED chart table lamps feature a rotary dial for on / off and red / white light control and dimming.



Ponui Gen 2 LED Wall Mount Lamps









The Ponui adjustable reading lamp is an elegantly stylish wall mounted LED interior lamp perfect for any vessel. The chrome plated body offers a premium look and feel, while the unique constant friction mechanism offers adjustable swing and pitch to achieve optimum light angles, that won't need constant adjustment.

Ponui is available in warm (2700K) or neutral (5000k) white which will beautifully enhance the materials chosen for your vessel. Low EMC noise ensures that these lamps won't interfere with radio communications.

Light Colour	12V	24V
White	2JA 958 358-001	2JA 958 358-201
Warm White	2JA 958 358-011	2JA 958 358-211

Lens Material	UV resistant enhanced impact acrylic
Housing Material	Chrome plated brass
Colour Temperature	5000K (White) 2700K (Warm White)
Light Output	100 Lux @ 1m/80 degrees beam pattern
Dimming	Via PWM or voltage resistive dimmer
Operating Voltage	12V DC or 24V DC
Power Consumption	3W (0.25A @ 12V / 0.13A @ 24V)
Cable	100mm tinned marine cable
Protection	IP67 Completely sealed light module
Approvals	CE RCM





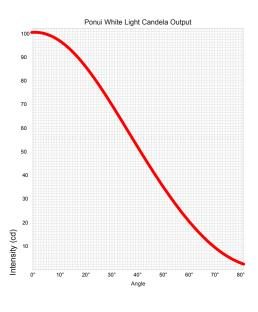
Dime	nsio	ns

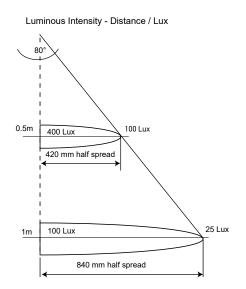
a = 65mm / 2.56"

b = 70mm / 2.76"

c = 54mm / 2.13"

d = 35mm / 1.37"







Courtesy Lighting

CREATE YOUR STYLE

Courtesy lights are versatile lighting solutions suitable for both daytime and nighttime use. They provide a gentle and ambient illumination, effectively highlighting specific areas within your vessel.

These lights are commonly positioned in various locations throughout the boat, including transom walk-throughs, gangways, compact storage compartments, beneath gunnels, and along the walk-around area's perimeter. Additionally, they can be effectively utilized to illuminate stairs, toe kicks, or storage spaces, enhancing both safety and convenience onboard.

You have a range of colour options to select from, allowing you to match the interior lighting temperature precisely. Whether you prefer the cool white, warm white, or even a striking red or blue, there's a choice for every preference. There are chrome trim versions available that elegantly harmonize with other polished surfaces. Alternatively, you can opt for white plastic trims that seamlessly blend in when the lights are turned off.

Each lamp is completely sealed, offering exceptional resistance to shocks, impacts, and vibrations, making them well-suited for the rigorous marine environment. These lamps can be effortlessly installed both inside and outside a vessel, whether in wet or dry conditions.





Surface and flush mount models for unobtrusive safety lighting

Easy Fit Step Lamps

Light Colour	Chrome Plated Trim	White Plastic Trim	Stainless Steel Trim
White	2JA 958 126-001	2JA 958 126-011	2JA 958 126-031
Warm White	2JA 958 126-401	2JA 958 126-411	2JA 958 126-431
Blue	2JA 958 126-101	2JA 958 126-111	2JA 958 126-131
Red	2JA 958 126-201	2JA 958 126-211	2JA 958 126-231

Lens Material	UV resistant enhanced impact acrylic
Cap Material	White plastic, chrome plated plastic, polished 316 stainless steel
Operating Voltage	Multivolt™ 12 / 24V DC
Power Consumption	0.5W (<0.04A@12V / <0.02A@24V)
Cable	100mm of tinned marine cable
Protection	IP67 (Completely Sealed)
Approvals	CE RCM













Dimensions:

- a = 45mm (1.77")
- b = 31.5mm (1.24")
- c = 25.4mm (1.00")
- d = 14mm (0.55")
- e = 22.7mm (0.89")

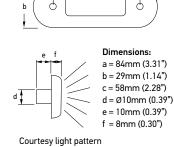












Surface Mount Oblong Courtesy Lamps

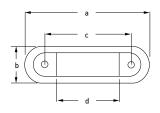
Light Colour	Stainless Steel Trim
White	2XT 980 869-301
Warm White	2XT 980 869-401
Blue	2XT 980 869-601
Red	2XT 980 869-501
Lens Material	Grilamid®, impact and UV resistant plastic
Cap Material	316 stainless steel
Operating Voltage	Multivolt™ 12 / 24V DC
Power Consumption	0.5W (<0.04A@12V / <0.02A@24V)
Cable	120mm of tinned marine cable
Protection	IP67 (Completely Sealed)

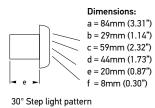






Flush Mount Oblong Step Lamps





Light Colour	Stainless Trim	Satin Stainless Trim
White	2XT 959 680-811	2XT 959 680-851
Warm White	2XT 959 680-411	2XT 959 680-431
Blue	2XT 959 680-611	2XT 959 680-631
Red	2XT 959 680-711	2XT 959 680-731
Lens Material	Grilamid®, impact and UV resistant plastic	
Cap Material	316 Stainless Steel	
Operating Voltage	Multivolt™ 12 / 24V DC	
Power Consumption	0.5W (<0.04A@12V / <0.02A@24V)	
Cable	120mm of tinned marine cable	
Protection	IP67 (Completely Sealed)	















Round Lamps



White Light Round Lamps*

Trim Finish	12V	24V
Stainless steel trim	2XT 980 500-521	2XT 980 501-521
White plastic trim	2XT 980 500-541	2XT 980 501-541

^{*}Includes a surface mounting spacer ring and stainless steel screws.



Trim Finish	12V	24V
Stainless steel trim	2XT 980 500-721	2XT 980 501-721
White plastic trim	2XT 980 500-741	2XT 980 501-741

^{*}Includes a surface mounting spacer ring and stainless steel screws.

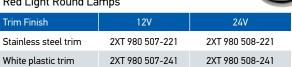


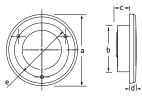
Blue Light Round Lamps

Trim Finish	12V	24V
Stainless steel trim	2XT 980 502-221	2XT 980 503-221
White plastic trim	2XT 980 502-241	2XT 980 503-241
Lens Material	UV resistant enhanced impact acrylic	
Trim Material	UV resistant plastic. 316 stainless steel	
Dimming	Hella marine Dimmer 5XA 998 572-001	
Operating Voltage	12V DC or 24V DC	
Power Consumption	<0.5W (<0.04A@12V / <0.02A@24V)	
Cable	120mm of tinned marine cable	

IP67 (Completely Sealed) Stainless steel screws included

Red Light Round Lamps





а	75mm (2.95")
b	50mm (1.96")
С	16mm (0.63)
d	7mm (0.27")
e	57mm (2.24")

Square Lamps

Protection

Mounting

White Light Square Lamps*

Trim Finish	12V	24V
Chrome plated trim	2XT 980 580-571	2XT 980 581-571
White plastic trim	2XT 980 580-551	2XT 980 581-551

^{*}Includes a surface mounting spacer ring and stainless steel screws.

Warm White Light Square Lamps*



^{*}Includes a surface mounting spacer ring and stainless steel screws.

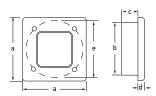
Blue Light Square Lamps

Dide Light Square Lamps		
Trim Finish	12V	24V
Chrome plated trim	2XT 980 582-271	2XT 980 583-271
White plastic trim	2XT 980 582-251	2XT 980 583-251
Lens Material	UV resistant enhanced impact acrylic	
Trim Material	UV resistant plastic. Chrome plated trim	
Dimming	Hella marine Dimmer 5XA 998 572-001	
Operating Voltage	12V DC or 24V DC	
Power Consumption	<0.5W (<0.04A@12V / <0.02A@24V)	
Cable	120mm of tinned marine cable	
Protection	IP67 (Completely Sealed)	

Stainless Steel screws included

Red Light Square Lamps





а	60mm (2.36")
b	50mm (1.96")
с	16mm (0.63)
d	7mm (0.27")
е	64mm (2.51")

Mounting

Courtesy Strip Lamps










A shallow 10mm profile, completely sealed housings and class leading efficiency for illumination duties from interior downlighting to cockpit enhancing courtesy lighting.

These strip lamps provide a soft and uniform courtesy light pattern in white, warm white, blue or red. The range is ideal for interior or exterior applications including storage lockers, under cabinetry, under gunnels and more. Surface mount installation with fastenings in each end of the lamp body are covered by snap-on end caps for a clean and modern appearance.

Surface Mount Courtesy

Light Colour	12V	24V
White	2JA 980 881-012	2JA 980 881-112
Warm White	2JA 980 881-212	2JA 980 881-312
Blue	2JA 980 881-402	2JA 980 881-502
Red	2JA 980 881-602	2JA 980 881-702

Lens Material	UV resistant enhanced impact acrylic
Colour Temperature	5000K (White), 2700K (Warm White)
Operating Voltage	12V DC or 24V DC
Power Consumption	White 1.5W (0.15A@12V / 0.06A@24V)
Cable	500mm of tinned marine cable
Protection	IP67 (Completely Sealed)





Dimensions:

a = 283mm (11.14")

b = 25mm (1.0")

c = 265mm (10.43") d = 11mm (0.43")

Strip Lamp Accessories

Accessory	Part Number
45° Mounting Bracket White	8HG 958 000-011
45° Mounting Bracket Charcoal	8HG 958 000-021



45° Mounting Bracket White

















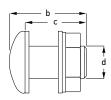
LED Livewell / Courtesy Lamps

Livewell lamps are designed for installation into live bait tanks with a wall thickness up to 26mm. Supplied with a plastic nut and rubber gaskets for a watertight seal, installation is swift and secure into often inaccessible locations.

Often used as courtesy lamps due to their low power consumption and rugged constriction. Fit these at ground level for a unique look in your vessel.


Lamp Colour	Part Number	
White	2JA 998 543-051	
Blue	2JA 998 543-031	
Amber	2JA 998 543-001	
Red	2JA 998 543-021	
Housing Description	Heavy duty polycarbonate	
Operating Voltage	12V DC	
Power Consumption	0.5W (<0.04A@12V)	
Cable	120mm of cable	
Degree of Protection	IP67 - Completely sealed	
Mounting	Single hole. Rubber gaskets included	






Dimensions

- a = 50mm / 1.97"
- b = 49mm / 1.93"
- c = 40mm / 1.57"
- d = 26mm / 1.02"











Submersible LED Trailer Lamps

Sold as a pair, the submersible trailer lamps are ECE certified and include the complete combination of functions required for on-road driving. Each lamp is completely sealed against dust and moisture ingress.



- Rear position/Park
- Rear indicator lamps
- Number plate (Only on 1 side)
- 18cm² red reflector.

Trailer Kit Contents	Part Number
1 x Rear Position / Stop / Indicator 1 x Rear Position / Stop / Indicator / Number Plate	2VB 980 720-811
1 x Rear Position / Stop / Indicator 1 x Rear Position / Stop / Indicator / Number Plate 9 metre cable	2VB 980 720-821

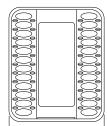
Lens Material	Grilamid® plastic, impact and UV resistant
Mounting	Horizontal or vertical
Operating Voltage	Multivolt™ 12 / 24V DC
Power Consumption	Stop: 2W / Rear direction indicator: 2W Rear position 1W / Number plate: 1W
Voltage Protection	Spike, Over Voltage and Reverse Polarity
Cable	0.5m or 9m multi-core cable
Approvals	ADR compliant ECE certified

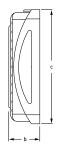












Dimensions

- a = 80mm / 3.15"
- b = 26mm / 1.03"
- c = 96mm / 3.78"



Stop

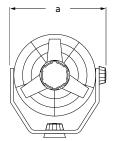


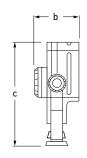
Rear Direction Indicator



Rear Position/Number Plate







Dimensions

- a = 188mm / 7.41"
- b = 95mm / 3.75"
- c = 195mm / 7.67"

Two Speed Hella marine Turbo Fans

Hella Turbo Fans offer ventilation into areas that may not have suitable airflow.

- Quiet operation
- 150mm diameter fan blade with guard
- · High air moving capacity with low power consumption
- Two speed switch in front of the blade guard

Voltage	Housing Colour	Part Number
12V	Black Housing	8EV 003 361-002
12V	White Housing	8EV 003 361-022
24V	Black Housing	8EV 003 361-012
Material Description Impact resistant plastic		

Material Description	Impact resistant plastic
Switch	Integrated 2 stage rotary
Output	Speed 1: 70 litre / sec. Speed 2: 95 litre / sec.
Power Consumption	6.5W





Battery Master Switches

275 Amp Battery Master Switch

Contour Lock system with removable plates allows the switch to be a stand alone unit or locked together with other switches. The control knob cannot be removed whilst in an ON or OFF position, however, it can be removed by switching to an anti-clockwise 45° position. Suitable for surface or recess mounting by cutting a 52mm diameter hole.

Part Number		
6EK 998 540-001		
Housing Material	Impact resistant	plastic. Tin plated studs.
Termination Stud Size	2 x 10mm (3/4")	
Operation	ON / OFF	
Protection	IP56	
Max. Load 12 / 24V DC	Continuous Intermittent Cranking	275 Amps 455 Amps (5 minutes) 1250 Amps (10 seconds)
Max. Voltage	48V DC	





Dimensions

- a = 68mm / 2.72"
- b = 68mm / 2.72"
- c = 48mm / 1.90"
- d = 75mm / 2.93"

HOUSE START START PARALLEL	
INVERTER START RADIO	
GENSET WINCH 1	



600 Amp Battery Master Switch

Part Number

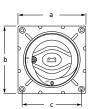
Max. Voltage

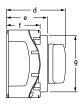
Part Number

Contour Lock system with removable plates allows the switch to be a stand alone unit or locked together with other switches. The control knob cannot be removed whilst in an ON or OFF position, however, it can be removed by switching to an anti-clockwise 45° position. Suitable for surface or recess mounting by cutting a 85mm diameter hole.

6EK 998 540-601		
Housing Material	Impact resistant	plastic. Tin plated studs.
Termination Stud Size	2 x 12mm (1/2")	
Operation	ON / OFF	
Protection	IP56	
Max. Load 12 / 24V DC	Continuous Intermittent Cranking	600 Amps 800 Amps (5 minutes) 2500 Amps (10 seconds)

48V DC





Dimensions

- a = 102mm / 4.02"
- b = 102mm / 4.02"
- c = 89mm / 3.51"
- e = 62mm / 2.45" f = 51mm / 2.01" g = 85mm / 3.35"
- d = 90mm / 3.55"

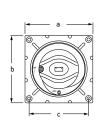




350 Amp Battery Selector Switch

Contour Lock system with removable plates for connection from all sides. This allows the switch to be a stand alone unit or locked together with battery distribution modules. Necessary for on board systems fed from 2 or more batteries and whose supply comes from more than 1 generator. Rotary switch in 4 switch positions of battery 1-2-Both-OFF. Switch can also be pad locked. Suitable for surface or recess mounting by cutting an 85mm diameter hole.

6EB 998 540-201		
Housing Material	Impact resistan	nt plastic. Tin plated studs.
Termination Stud Size	3 x 10mm (3/4"	')
Operation	1-2-Both-OFF	
Protection	IP56	
Max. Load 12 / 24V DC	Continuous Continuous Intermittent Cranking	350 Amps - B1 or B2 500 Amps - B1 and B2 500 Amps (5 minutes) 1500 Amps (10 seconds)
Max. Voltage	48V DC	





Dimensions

- a = 102mm / 4.02"
- b = 102mm / 4.02"
- c = 89mm / 3.51"
- d = 90mm / 3.55"
- e = 62mm / 2.45" f = 51mm / 2.01" g = 85mm / 3.35"

Battery Master Switches

These heavy duty battery switches are perfect for switch 100/150A depending on the model. They offer a removable key, which can be removed in the OFF position, when the current is interrupted. This ensures that loads cannot be applied accidentally. Positive or negative cable can be switched as required.

150 Amp Battery Master Switch

Part Number	Spare Key Number	
6EK 002 843-051	9SL 706 729-011	
Housing Material	Impact resistant plastic	
Cable Connection	2 screw terminals, M10	
Protection	IPX4	
Max load - Continuous	150A	
Max load - 10s	500A (Compliant with VDA 72750)	





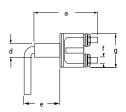
a = 66mm / 2.60"

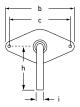
b = 40mm / 2.58"

c = 57mm / 2.25"

d = 22mm / 0.87

e = 10mm / 0.40"



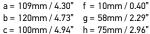


Dimensions e = 62mm / 2.45" a = 109mm / 4.30" f = 10mm / 0.40"

100 Amp Battery Master Switch

Part Number	Spare Key Number	
6EK 001 559-001	9SL 042 991-001	
Housing Material	Steel key and mounting plate	
Cable Connection	2 screw terminals, M10	
Protection	IPX4	
Max load - Continuous	100A	
Max load - 10s	2500A (Compliant with VDA 72750)	



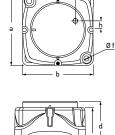


i = 10mm / 0.40" d = 22mm / 0.87"

"Dual battery charging made easy", the Voltage Sensitive Relay (VSR) allows two batteries to be charged at the same time.

When the engine is started and the start battery reaches 13.7 volts,

When the voltage drops below 12.8 volts (e.g. the engine is stopped), electronic equipment powered from the auxiliary battery from harmful



Dimensions

a = 68mm / 2.68"

b = 68mm / 2.68"

c = 68mm / 2.68"

d = 51mm / 2.01"

e = 45mm / 1.78"

 $f = \emptyset 5.20 mm / 0.20"$

g = 17mm / 0.67"

h = 9mm / 3.36"

		-	
VSR		4	
RELAY MO	BITIVE		
****	e e e e e e e e e e e e e e e e e e e		
UT COLUMN	r Bio r Bio	/]	
	140.44	VSR COAGE SENSITIVE RELAY MODULE SENSITIVE TO AMERICAN SENSITIVE TO AMERICAN TO SENSITIVE SENSITIVE TO SENSIT	MANAGE TEN

Voltage Sensitive Rela	y
------------------------	---

Part Number

the VSR engages, allowing two battery banks (start and auxiliary) to be charged simultaneously.

the VSR disengages, separating the batteries. This system eliminates the possibility of draining the start battery and protects sensitive engine start up spikes.

4RD 980 830-001	
Housing Material	Impact resistant plastic. Copper studs.
Termination Stud Size	2 x 6mm (1/4")
Protection	IP56
Voltage	12V DC
Max. Load 12 DC	140 Amps
Dimensions	68 x 68 x 50mm (W x D x H)

2 Group Light Dimmer

The 2 Group LED Dimmer provides precise dimming control for one or two separate light groups, via PWM technology. Please check the specific lamp suitability to this type of dimming.

The dimr discharge lower tha



The dimmers low voltage protection also protects against deep battery discharge. Lights will turn off automatically when battery voltage is lower than 9V on a 12V system or lower than 18V on a 24V system.	0	0
Part Number	a O	0
5XA 998 572-001		

Max. Load	200W at 12V and 400W at 24V
Max. Load Per Group	100W at 12V and 200W at 24V
Input Voltage Range	8 – 30V DC
System Voltage	12V or 24V DC
Number of Groups	2
Switches Per Group	Unlimited
Switch Type	Momentary normally open
Weight	140 grams
Protection	Overload, Temperature, Low voltage
Fuse	2 x 10A
PWM Frequency	400Hz

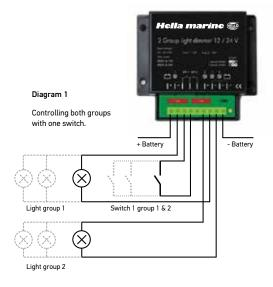


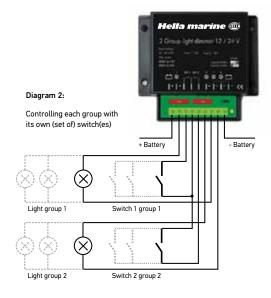
Dimensions

a = 89mm / 3.51"

b = 99mm / 3.90"

c = 41mm / 1.62"





Stainless Steel LED Switches

Attractive stainless steel switches featuring an appealing ring of LED light. Manufactured from 304 stainless steel, these through panel mount switches are IP67 rated when installed and ideal for switching lighting or installing into custom switch panels.

The light rings may be wired to show power to a system or signal circuit activation. The range also includes matching stainless steel warning buzzers with LED light rings.

Operation

On / Off

On / Off

On / Off

On / Off

Part Number

8HG 958 455-001

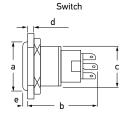
8HG 958 455-011

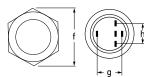
8HG 958 455-101

8HG 958 455-111









Momentary Switches with LED Ring

Latching Switches with LED Ring

Voltage

12V DC

12V DC

24V DC

24V DC

Light Colour

Red

Blue

Red

Blue

Light Colour	Voltage	Operation	Part Number
Red	12V DC	Momentary	8HG 958 455-201
Blue	12V DC	Momentary	8HG 958 455-211
Red	24V DC	Momentary	8HG 958 455-301
Blue	24V DC	Momentary	8HG 958 455-311





Dimensions

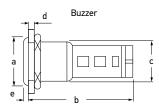
- a = 22mm / 0.87"
- b = 37mm / 1.46"
- c = M19x1 / 0.75"
- d = 10mm / 0.40" Maxe = 2mm / 0.08"
- f = 25mm / 0.99"
- g = 12mm / 0.48"
- h = 10mm / 0.40"

Buzzers with LED Ring

Light Colour	Voltage	Operation	Part Number
Red	12V DC	Buzzer	8HG 958 456-001
Red	24V DC	Buzzer	8HG 958 456-101



Body Material	304 Stainless Steel	
Contact Material	Silver Alloy	
Terminal Type	5 Pin (2.8 x 0.5mm) switches 2 screws for buzzer	
Panel Thickness	1 – 10mm	
Operating Temp	-20°C – +55°C	
Insulation Resistance	≥1000mΩ	
Contact Resistance	≤50mΩ	
Max. Switch Rating	5A	
Protection	IP65 for switches (Front only) IP50 for buzzer (Front only)	
Buzzer sound intensity	>80dB (1m)	







Dimensions

- a = 22mm / 0.87"
- b = 53.6mm / 2.12"
- c = M19x1 / 0.75"
- d = 10mm / 0.40" Max
- e = 2mm / 0.08"
- f = 25mm / 0.99""

Accessory	Part Number
Marine Switch Pigtail Loom	8KB 990 258-021





8JB 006 801-802 Plastic Plug for cable up to 8.0mm diameter.

Water Resistant Plugs and Sockets

Add power to where you need it in exposed places of the vessel. Perfect for plugging in fishing reels. Cap supplied to cover when not in use.

Description	Pin	Material	Part Number
Socket	2 Pin	Chrome Brass	8JB 950 987-001
Plug	2 Pin	Chrome Brass	8JB 950 988-001
Plug & Socket	2 Pin	Plastic	8JB 006 801-802

Plug Socket Type	Chrome Brass	Plastic
Material Description	Chrome brass housings Brass contacts	Impact resistant plastic housing. Silver contacts.
Maximum Load	10A at 12V	16A at 12V
Installation	Screw terminals	



Metal Plug & Socket suitable for cable up to 6.5mm diameter.





Multivolt™

Can be connected to either 12 or 24 volt DC electrical systems.



Heavy Duty Grilamid® Lens

A revolutionary transparent plastic with exceptionally high impact strength and resistance to UV and chemical damage.



IP67 - Completely Sealed

Preventing moisture from corroding electronics is vital for long term durability. Hella marine products are completely sealed for interior or exterior use, wet or dry.



Corrosion Resistant

For the ultimate in longevity under salt water conditions.



IP6K9K - Completely Sealed

Protection from dust and high-pressure/steam jet cleaning.



Dual Colour

Dual colour lamps offering a selection of White light, paired with either night vision preserving red light, or a cool blue aesthetic.



Outstanding UV Resistance

Advanced UV resistant polymers that will not yellow or deteriorate in the harshest marine conditions.



Heavy Duty Mount

Designed for heavy duty mounting.



The Conformité Européene (CE) Mark is defined as the European Union's (EU) mandatory conformity marking for regulating the goods sold within the European Economic Area (EEA) since 1985.



Edge Light

Use your lights more. Edge light enhances utility by having a low power operating mode for ambient lighting requirements. This lighting wont affect batteries but creates a visual difference when anchored or cruising.

Hella marine Warranty Standing behind our product

All LED based lighting products supplied by Hella marine carry a Five-Year Warranty from end user purchase covering faults in materials, components or workmanship, with the exceptions as stated below:

 Hella marine NaviLED TRIO Tri Colour LED navigation lamps carry a Seven-Year Warranty

In the unlikely event that you should experience a confirmed warranty related problem with your purchase, Hella marine will, at its discretion, either repair, replace or refund the purchase price of the product.

Warranty services may be obtained by returning the product within the warranty period to the Hella dealer where the product was originally purchased.

This warranty is in addition to and does not preclude any other rights or remedies available to the consumer under any local legislation related to the provision of goods or services.


This warranty does not cover:

- 1. Claim(s) as a result of normal wear and tear or of any modifications and/or alterations to the product in any shape or form.
- 2. Claim/s as a result of non-compliance of the assembly, service and operating instructions and/or any unfit or improper use.
- 3. Any expenses incurred in the process of making the claim.















Authorised European Distributors

Austria

Ascherl Botzubehör Hard (Bregenz) Tel: +43 557489900-0 office@ascherl.at www.Ascherl.at

Croatia

M.A.G.-D.D d.o.o. Šibenik Tel: +385 22 337-177 info@magdd.hr www.magdd.hr

Denmark Hella A/S

Aabenraa Tel: +45 73 30 36 11 michael.simonsen@hella.dk www.hellamarine.com

England Hella Limited

Oxon Tel: +44 (0) 7590 640415 gary.nash@forvia.com www.hellamarine.com

ASAP Supplies Beccles, Suffolk Tel: +44 (0) 1502 716993 sales@asap-supplies.com www.asap-supplies.com

Furneaux Riddall Portsmouth Tel: +44 23 9266 8621 sales@furneauxriddall.com www.furneauxriddall.com

Western Electrical Plymouth Tél: +44 (0)1752 484290 sales@eel.co.uk www.westernmarinesales.co.uk

C-Quip Ltd, Whitelev Tel: +44 (0)1489 565107 www.cquip.com

Seaware Ltd Penrvn Tel: +44 (0)1326 377998 www.seaware.co.uk

Estonia

KGK Knutsson AS Tel: +372 6519300 kgk@kgk.ee

France

Hella France Le Blanc Mesnil Tel: +33 1 49 39 59 59 Fax: +33 1 49 39 59 06 amir.almassian@forvia.com www.hellamarine.com

VDM Reya La Garde Tel: +33 (0)7 63 95 73 35 Fax: +33 (0)4 94 08 68 20 info@vdm-reya.com www.vdm-reya.com

75 rue Amiral Troude 29200 Brest France Tel: +33 2 98 46 11 02 info@seimi.com

Finland

OY Maritim AB Helsinki Tel: +358-207-652705 Fax: +358-207 652 945 info@maritimshops.fi www.Maritim.Fi

Germany

Hella GmbH & Co. KGaA Tel: +49 2941-386644 rita.mueller@forvia.com www.hellamarine.com

BUKH Bremen Bremen Tel: +49(0)421-53507-0 info@bukh-bremen.de www.bukh-bremen.de

Robert Lindemann KG Wendenstraße 455 D-20537 Hamburg Telefon: 040 - 21 11 97 - 0 Telefax: 040 - 21 11 97 - 30 Email: info@lindemann-kg.de

Greece

D. Koronakis S.A. 18545 Piraeus Tel: +30 (0)210 4060600 marine@koronakis.gr www.koronakis.gr

Nautilus Yacht Equipment S.A. 55132 Thessalokini Tel: +30 (0)210 9855300 info@nautilus.gr www.nautilus.gr

Italy

Forniture Nautiche Italiane Cecina Tel: +39 0586 662424 info@fni.it www.fni.it

KGK Knutsson SIA Mārupe Tel: +371 26 499 811 kgk@kgk.lv www.kgk.lv

Netherlands

HELLA Marine Europe 3439 NC Nieuwegein M: +31 (0)6-51336164 rene.van.miltenburg@forvia.com www.hellamarine.com

Fxalto Hardinxveld- Giessendam Tel: +31 184615800 sales@exalto.com www.exalto.com

Nijmegen Tel: +31 243777773 info@allpa.nl www.Alipa.nl

Combi Noord Grou Tel +31 566 620909 info@combinoord.nl www.combinoord.nl

Norway

Norway Marine Supply AS Arendal Tel: +47 37 00 03 50 salg@nmsproff.no www.nmsproff.no

Flak AS Kristiansand Tel: +47 38 05 66 00 www.flak.no

Poland

Eliacht Gdansk Tel: +48 583207024 info@eljacht.pl www.eljacht.pl

Portugal

Nautiradar Lisboa Tel: +351 213005050 commercial@nautiradar.pt www.nautiradar.pt

Slovenia

Stal Mar d.o.o Ljubljana Tel: +386 14233540 info@stal.si www.stalmar.si

Spain

Girona Tel: +34 90210334 info@imnasa.com www.imnasa.com

Baitra Nigrán Pontevedra Tel +34 986354000 www.baitra.com

Sweden

KGK Knutsson AB Stockholm Tel: +46 (0)8-92 30 00 Support@kgk.se www.marinkatalogen.se

Turkey MARİNTEK DENİZ VE YAT MALZEMELERİ TİC. A.Ş. İstanbul Tel: +90 216 317 1010 aytug@marintek.com.tr www.marintek.com



Scan the QR code for a distributor near you. For distributors in other regions, please contact info@hellamarine.com

HNZ METS-EURO 10.23 V1







