

Networked Control and Monitoring System

OFF



CZone is the latest innovation from BEP. At BEP we embrace technology to improve functionality. Our range of products is designed to provide innovative solutions to battery management on vessels and vehicles. We are part of the Marinco Electrical Group family of great electrical brands.





Bulletproof reliability. Scaleable. Easy to configure and install. Reduce wiring complexity and weight.

CZone is what you want in a digital control system designed for manufacturers and installers of Marine, RV and Specialty Vehicles. It simplifies installation of electrical systems through the replacement of complicated, cumbersome wiring to switch and fuse panels, with state of the art, robust interfaces and light NMEA 2000 network cable. It also provides the the end user a sophisticated solution through the automation of complicated control and monitoring issues associated with today's on board systems

INSTALLATION

Builders recognize an immediate benefit with reductions in cable usage, harness weights and installation times. Czone also integrates many stand alone components into one intuitive system. Wiring is dramatically simplified, Czone is designed to remove complex switching clusters and wiring runs. Integrated diagnostics ensures fault finding is simple. CZone is the digital networking system that is both cost-effective and scalable. Modules can easily be added into the system to best suit the OEM and end-users' needs.

INTEGRATION

CZone is NMEA 2000 compliant and uses the standard Micro cables and connectors. Being NMEA 2000 compliant you can have trust in the netwoork. This also allows a single network backbone to be installed for multiple systems (CZone and other NMEA 2000 devices). Aditionally, CZone can share certain monitoring functions with other NMEA 2000 compliant screens.

CONFIGURATION

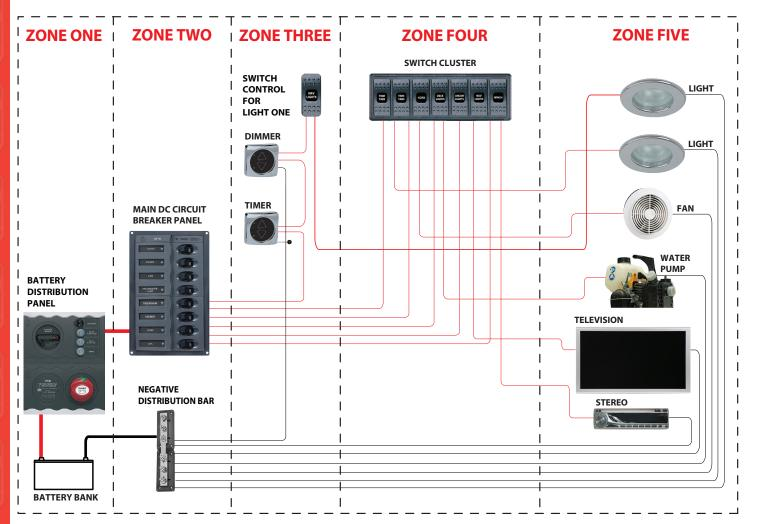
We provide the tools to help you determine the modules needed based on your specific requirements. Then, simply program with the CZone remove advanced programming tool, replace with intuitive configuration tool. advanced gives the impression that it is hard to use.

VERSATILITY & SECURITY

CZone, designed for 9-32V systems, features built-in timers, dimmers (including support for halogen lighting), alarms, voltage reducers and load shedding. With safety in mind, CZone features a manual bypass. Our No-Single-Failure-Point technology ensures a plug-n-play system that is designed to handle mishaps. If a module is damaged, the system will automatically program the replacement module, when it is plugged in. This means any module can be replaced without using high tech service people. Our security features allow custom configurations that can be locked.



Wiring DC systems can be extremely complex and installation time can be extensive. The larger the system, the more wire is required, which creates weight and space concerns, not to mention increased cost and complexity of design and manufacturing. Basic maintenance and trouble shooting of traditional wiring systems can be difficult to manage.

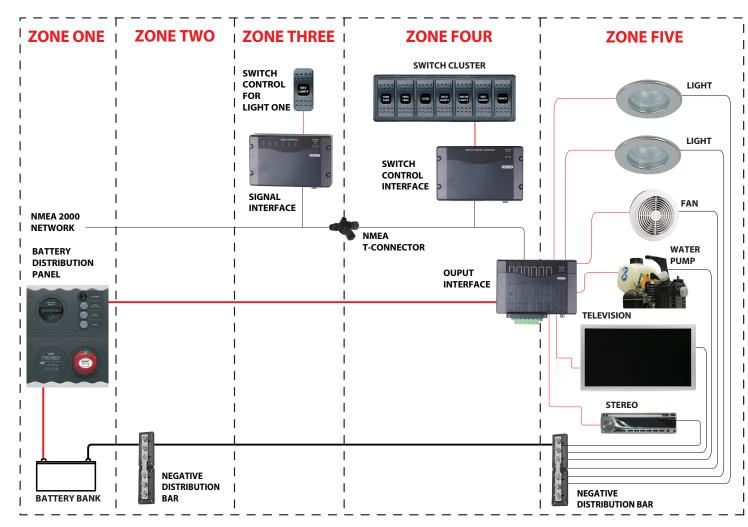


- Switch panel wiring is complicated and extremely labor intensive to install
- Cable runs are long and have multiple conductors. Switching of common circuits is complex
- Long wire runs require larger cable, adding weight, increasing cost and reducing space



CZONE DC WIRING

CZone decentralizes the DC power distribution system, locates circuit control and protection modules closer to loads to shorten cable runs and reduce the size of conductors, **significantly decreasing the cost and weight of the electrical wiring harness.** The system replaces complex wiring with a single data wire.



- · Complex switch panel wiring removed, replaced with single data cable connection
- The grouping of multiple loads into common areas (Zones) with Output Interfaces is the key to the CZone system
- Heavy duty battery mains cable, replaced by multiple smaller conductors



CZONE DISPLAY INTERFACE

The CZone isplay is the interface between the CZone network and the user. It offers full control of circuits as well as the ability to view important on board systems information such as tank levels and power levels (for both AC and DC supplies), it also provides audiable and visual alarms with systems diagnostics.

The DI is extremely intuitive to use with simple controls and a menu structure that is easy to follow. It also makes running the vehicle/vessle a breeze with a "modes of operation" feature that allows the control of multiple circuits with a single push of a button, for instance selecting "night running" mode turns pre selected lights on to dim levels. these modes are all user configurable The DI can be used to set CZone parameters for initial installation and future system maintenance.

GENERAL SPECIFICATIONS:

- 3.5" Transflective OVGA LCD
- IpX7 water ingress Protection •
- Rotary Knob for easy menu navigation
- Simple User Interface •
- Power consumption @12V: 180mA • (standby 130mA)
- H 105mm (4"3/32) x W165mm (6"7/16) x D 62mm (2"13/32)

DC POWER METER:

- Displays voltages of multiple battery banks, includes low and high voltage alarms
- ٠ Displays charge and discharge (amps) of multiple battery banks
- Displays battery capacity in ampere hours • and % charge/discharge, includes low ampere hour alarm

AC POWER METER:

- Displays multiple line voltages (230 and 110V), includes high and low voltage alarm
- Displays AC line frequencies, includes ٠ high and low frequency alarm
- Displays AC power consumption in kW ٠

FLUID LEVEL DISPLAY:

Displays multiple tank levels and multiple • fluid types



PART# 80-911-0001-00 80-911-0002-00

DESCRIPTION

80-911-0001-00	Display Interface, w/power cable, black bezel
80-911-0002-00	Display Interface, w/power cable, grey bezel
80-911-0003-00	Display Interface only, black
80-911-0004-00	Display Interface only, grey







2-pin Power Connector

CZONE DISPLAY INTERFACE

The Display Interface is designed with both the manufacturer and end-user in mind. The easy to use display screen puts the control of all components directly at your fingertips. Multiple Display Interfaces can be used in the same system. The scroll and click interface is simple to use in the roughest of seas or bumpiest of roads. Installation is simple, bringing all the power of the DI to an area with the simple addition of a power and network cable.

MONITORING: Allows user to easily monitor AC and DC power, tanks, data, alarms, and circuit status.

		MENU
J	A Monitoring	ESC ENT
	Control	
	Modes	
	🕃 Settings	

Monitoring

Monitoring

235V 11/

DC Monitoring Tanks

Data

Alarms


Generator

Inverter

Monitoring		< 🔣 Mon	itoring	>	< 🔣 Monit	oring	>
Critical	4	Bridge Lights main		On	Shore Power	240V	8A
Important	4	Hom		On	Generator	235V	12A
Standard		sender feed		On	Long range fuel tank		81%
Warning	4	Spot Light		On	Fresh water tank		60%
		Winch		On	Fuel tank main		60%

CONTROL: Breaks down the circuits into easy to identify groups for quick control, i.e. to turn on fresh water pump open "pumps" group. User can open pumps group and select fresh water pump. This screen also allows the user to monitor the status of the circuit ie on, off, fault and current draw.







 \checkmark

<	🕃 Settings	>
Backlight		
Key Beeps		
Units		
Text Size		

SETTINGS: Allows OEM or technician access to the configuration (via password) of a system. No need for computer to set or change configuration settings such as circuit labels circuit breaker sizes, etc.



MODES: Key to the ease of operation. With one key press, user can turn on a group of circuits, without having to scroll, search for, and turn on the individual circuits that they need for operation of their vessel/vehicle. When leaving vessel or vehicle, simply press "systems off" to turn off all non-essential circuits. Entertainment mode allows preset activation of salon lights, music etc... All functions can be controlled remotely with CZone remote.



SWITCH CONTROL INTERFACE

The Switch Control Interface (SCI) provides an interface between the CZone network and traditional mechanical switches that manufacturers and users are familiar with. This interface converts the signal from those switches into the Control Area Network (CAN) signal needed across a digital network. No need to change existing designs.

Diagnostics are important. Fault codes are provided to quickly identify issues with the network or switches. Information is provided on the Switch Control Interface as well as sent to the CZone Display Interface.

The SCI simplifies your wiring, supports your existing choice of switches, protects against failures and allows for expanding installation options.

Backlighting and systems in operation lights are dimmable to ensure your night vision is not impared by bright lights on your control area, level control of these can be linked to the backlighting level of any Display Interfaces in close proximity of the SCI.



PART#	DESCRIPTION
80-911-0011-00	Switch Control Interface w/seal
80-911-0012-00	Switch Control Interface only



GENERAL SPECIFICATIONS:

- Single switch position can control multiple OI channels
- Multiple SCI switches can control single
 OI channel
- Output for backlighting of switch labels
 (dimmable)
- Outputs systems on and function/ fault codes to systems on LED of switches (dimmable)
- H 100mm (3"29/ 32) x W156mm (6"3/ 32) x D 42mm (1"5/ 8)
- IPX5 water ingress protection
- Programmable switch types
- 8 inputs per module (16 individual controls)
- Sequential button press functionality



8-Way Connector Bank



Waterproof Cable Seal



NMEA 2000 Connector



SIGNAL INTERFACE

•

•

•

partially open

D 42mm (1"5/8)

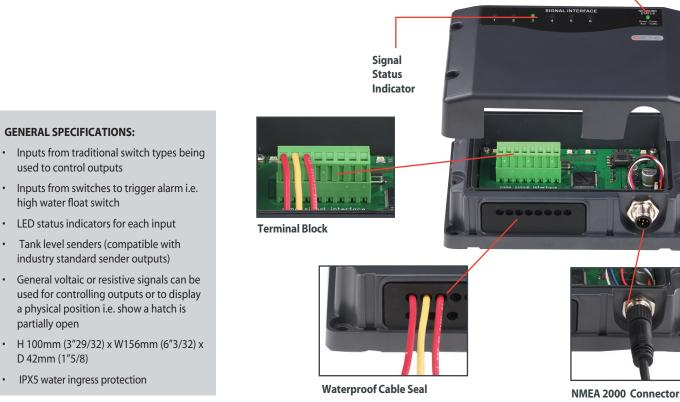
The Signal Interface (SI) connects CZone to your external sensors, alarms and switching devices. The SI allows intelligent, automated operation of circuits depending on the state of the input. For example, the SI can be easily programmed to allow a fluid transfer pump and an alarm to turn on simultaneously when the SI detects that a low tank level has been reached.

Connect standard switches to the SI to allow control of CZone outputs. The module provides LED status indications for each input. This allows fast diagnostics while providing information back to CZone's Display Interface.



PART#	DESCRIPTION
80-911-0013-00	Signal Interface w/seals, connector
80-911-0014-00	Signal Interface only

CAN Network Status Indicator



METER INTERFACE

The Meter Interface (MI) accepts inputs from external AC and DC power metering sensors. It then processes and converts the analog signals into digital strings that can then be presented, by the display, to the user, as one of several, easy-to-understand formats such as:

AC and DC voltage and amps

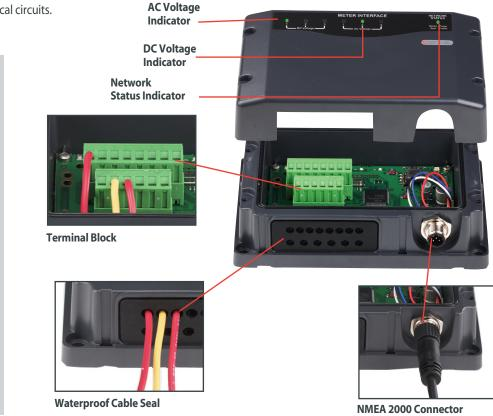
AC Kilowatts

DC battery capacity in amp hours and % remaining All with user definable high and low alarms

Intelligence is built into CZone. The MI can calculate the battery capacity as ampere hours and/or percentage of charge remaining. .Since Czone provides both monitoring and control for DC systems it can be configured to turn off non essential circuits in the event that the battery is discharged to a low level, this helps to ensure that there is enough charge left in the battery to power safety critical circuits.



PART#	DESCRIPTION
80-911-0005-00	Meter Interface, w/seal & plug
80-911-0006-00	Meter Interface only



GENERAL SPECIFICATIONS:

- 3 x AC voltage inputs (multi voltage)
- 2 x AC current inputs
- Calculates true RMS power
- Ignition protected

DC

- 3 x DC voltage inputs (multi voltage)
- 2 x DC current inputs
- Calculates battery capacity as Ampere hours and percentage charge remaining
- Resolution for current metering down to 0.1A

GENERAL

- H 100mm (3"29/32) x W156mm (6"3/32) x D 42mm (1"5/8)
- IPX5 water ingress protection

Note: High and low alarm levels can be set for all inputs



OUPUT INTERFACE

The Output Interface (OI) provides an intelligent replacement for traditional circuit breaker and fuse panels, it has 6x high power, robust output channels which provide the power supply, control and fusing for a circuit as well as integrating many other built in features such as timers and dimmers.

The OI is behind the CZone concept of decentralising the power distribuition, compared to a traditional electrical layouts which are typically based around a large, centralised circuit breaker or fuse panel, the OI's allow the installer to move the circuit control and protection closer to the loads, this significantly shortens cable runs and reduces the size of the conductors, this equates to a reduction in the cost and weight of the electrical wiring harness (ie less copper).

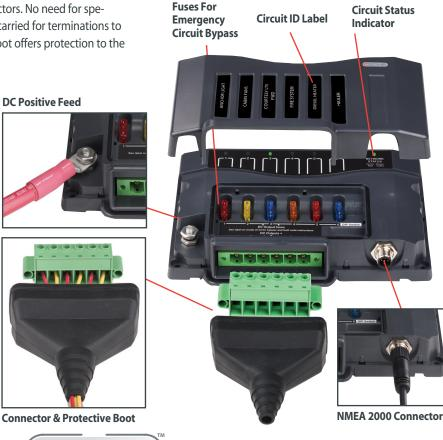
Connection to the unit is simple, a large 6 way plug allows connections to cables of up to 16mm² (6AWG) in size, or multiple smaller conductors. No need for specialised crimp terminals and expensive crip tools to be carried for terminations to Czone, just a blade screw driver. A protective flexible boot offers protection to the connections from harsh environmental conditions.

DC Positive Feed



DESCRIPTION
Output interface w/connector, boo
Output interface only

ot



GENERAL SPECIFICATIONS:

- 4 levels of backup fusing including manual override (as required by ABYC)
- 6 x 20 amp circuits ٠
- Programmable software "fuse" sizes
- ٠ Multiple channels can be bridged together to offer higher current switching
- Small, non metallic, easy to install case ٠
- IPX5 water ingress protection •
- Dimensions: H 128mm (5") x W200mm ٠ (7"29/32) x D 45mm (1"3/4)
- Power consumption @12V: 85mA (standby ٠ 60mA)



MOTOR OUTPUT INTERFACE

The Motor Output Interface (MOI) has an output pair for controlling DC motors which require a reversal of polarity to change the direction of their mechanical operation. For example a DC motor for an electric window mechanism will move the window up or down depending on the polarity of the feed to the motor.

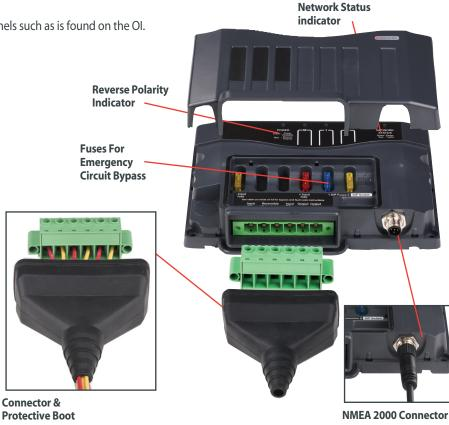
Historically the wiring and control circuitry for such installations is complicated and requires a number of individual components, often controls for these devices are mounted remotely to the motor so wiring runs can be long. the MOI replaces all of these devices with one simple solution that can be mounted close to the motor further reducing cable runs.

The MOI can be configured to deliver a "soft start" so that motor driven devices dont start with a sudden and abrupt motion.

The MOI also incorporates two standard output channels such as is found on the OI.



PART#	DESCRIPTION
80-911-0007-00	Motor Output Interface w/connector, boot
80-911-0008-00	Motor Output Interface only



GENERAL SPECIFICATIONS:

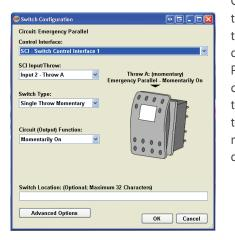
- Single motor control and two normal channels per unit, 20A per output
- ٠ Built In circuit protection
- IPX5 water ingress protection
- Dimensions: same as OI



CONFIGURATION MADE EASY

Historically generating a configuration for and programming a system is a chore that requires a significant amount of training. The CZone's configuration tool offers simple, straightforward programming that is easy to learn and to use.

The CZone Configuration Tool allows the manufacturer to set up programming parameters on a standard PC, upload a saved configuration into the CZone network and simultaneously program every interface on-board.



Changes and customizations can also be made from the Display Interface and downloaded back to the PC overriding the master configuration. The master template file is now ready to go and can be used on multiple vessels or vehicles during manufacturing.



	les Power Metering Loads Circuits Sign	nal Inputs GI	obal Settings	
	igured Circuits:	Circuit Swi		
IN:	Name:	Address:	Function:	Location/Name:
	All On	All Dis	On	
	Emergency Parallel	4-4-Low		
3	High Level Alarm			
1	Lights Dim			
5	Lights Off			
5	Low Level Alarm			
1	Low Level Alarm Flashing			
3	Motor			
•	Port Halogens	Add	Edit	Remove
10 1	Pulsing Lights	Circuit Loa	de	
12	Stbd Halogens Systems Off			
		Address:	Details:	Name:
12			On Level: 188.8%	Motor
12		5 - HB		
12		2 - HS1	On Level: 100.0%	Solenoid
		2 - HS1 2 - HS2	On Level: 100.0% On Level: 100.0%	Port Lights
	Vid Edit Domovo	2 - HS1 2 - HS2 2 - HS3	On Level: 100.0% On Level: 100.0% On Level: 100.0%	Port Lights Stbd Lights
	Add Edit Remove	2 - HS1 2 - HS2 2 - HS3 2 - HS4	On Level: 100.0% On Level: 100.0% On Level: 100.0% On Level: 100.0%	Port Lights Stbd Lights High Level Light
	Add Edit Remove	2 - HS1 2 - HS2 2 - HS3 2 - HS4 2 - HS5	On Level: 100.0% On Level: 100.0% On Level: 100.0% On Level: 100.0% On Level: 100.0%	Port Lights Stbd Lights High Level Light Low Level Light
	Add Edit Remove	2 - HS1 2 - HS2 2 - HS3 2 - HS4	On Level: 100.0% On Level: 100.0% On Level: 100.0% On Level: 100.0%	Port Lights Stbd Lights High Level Light

dules Pov	ver Metering	Loads	Circuits	Signal Inputs	Global Settings	
Configured N	odules:					Module Details:
DipSwitch:					Type:	
00000001	Meter Inter	face 1			MI	
00000010	Output Inte				01	
00000011	Switch Co		erface 1		SCI	
00000100	Signal Inte	rface 1			SI	
00000101	Motor Outp	out Inter	face 1		MOI	
00000110	Display Int	erface 1			DI	
						I
Add	Edit	Rem	ove			



ACCESSORIES



NMEA 2000 Ext. Cable# 80-911-0024-0015 ft# 80-911-0025-0025 ft# 80-911-0026-002 ft# 80-911-0027-006 ft



Terminal Block for MI, 6 Way # 80-911-0042-00



Cable Gland for SCI Blk Silicon # 80-911-0035-00



NMEA 2000 Power Cable # 80-911-0028-00



Power Cable for Display Interface, 2 Pin, 2 meters # 80-911-0032-00



Terminal Block, Ol/MOI, 6W # 80-911-0041-00

Terminal Block, SI/MI 8W

80-911-0043-00



Cable Gland, SI Blk Silicon # 80-911-0036-00



Cable Gland, MI Blk Silicon # 80-911-0033-00



ACCESSORIES



USB CAN Adapter # 80-911-0044-00



MMEA 2000 T-Piece # 80-911-0029-00



Seal Boot for OI/MOI <u>6-Wire, Blk Silicon</u> # 80-911-0034-00



 NMEA 2000 Resistors

 # 80-911-0030-00
 Female

 # 80-911-0031-00
 Male



Hole Plugs, Blk # 80-911-0016-00 3.2mm # 80-911-0017-00 5 mm

3.2mm for MI and SI cable glands 5mm for SCI cable glands





CZone Wireless Remote Kit #80-911-0045-00



Cable Assembly, SCI to suit Switches below

# 80-911-0018-00	.5 meter
# 80-911-0019-00	1 meter
# 80-911-0020-00	2 meter
# 80-911-0021-00	3 meter
# 80-911-0022-00	4 meter
# 80-911-0023-00	5 meter

Custom Switches

# 80-911-0037-00	ON/OFF
# 80-911-0038-00	mom ON/OFF
# 80-911-0039-00	ON/OFF/ON
# 80-911-0040-00	mom ON/OFF/mom ON





North/ South America Phone: +1 707 226-9600 Fax: +1 707 226-9670 Web site: www.marinco.com Europe/Asia/Australia Phone: +64 9 415 7261 Fax: +64 9 415 9327 Web site: www.bepmarine .com